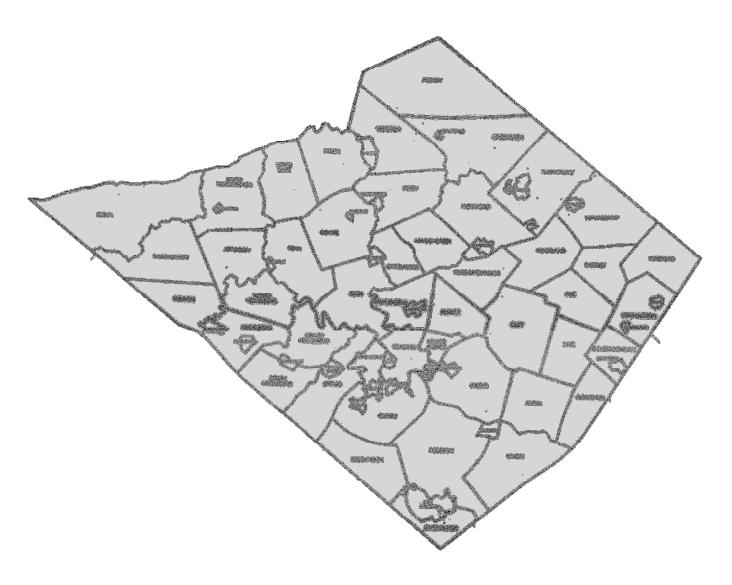
# County of Berks Adopted 2018 Budget

December 14th, 2017



### TABLE OF CONTENTS

Schedule of 2018 Projected Fund Balance	1 - 2
Chart of 2018 Adopted Budget Revenue by Source	3
Schedule of 2018 Adopted Budget Revenue Sources by Fund	4
Schedule of 2018 Adopted, 2017 Adopted and 2016 Actual Revenues by Function	5 - 7
Chart of 2018 Adopted Budget Expenditures by Type	8
Schedule of 2018 Adopted Budget Expenditures by Type by Fund	9
Chart of 2018 Adopted Budget Expenditures by Function	10
Schedule of 2018 Adopted, 2017 Adopted and 2016 Actual Expenditures by Function	11 - 13
Chart of 2018 Adopted Budget Consumption of Taxes and Fund Balance by Function	14
Schedule of 2018 Adopted Budget Consumption of Taxes and Fund Balance by Function	15 - 16
Chart of 2018 Adopted Budget Consumption of Taxes and Fund Balance by Function Bar Chart	17

		2018 Beginning Fund Balance (1)		2018 Budget Revenue (2)	I	2018 Budget Expenditures (2)	1	2018 Budget Adjustments (3)		Adopted 2018 Ending Fund Balance (3)
GENERAL FUND (3)										
Unassigned	\$	112,556,492	\$	228,052,342	\$	213,001,131	\$	(12,950,383)	\$	114,657,320
Non-Spendable (4)		1,575,694		0		0				1,575,694
Committed (5)		17,829,449		81,000		12,529,307				5,381,142
Restricted (6)		3,845,362		533,534		1,660,932				2,717,964
Assigned (7)		4,082,756		178,375		178,150				4,082,981
	\$	139,889,753	\$	228,845,251	\$	227,369,520	\$	(12,950,383)	\$	128,415,101
SPECIAL REVENUE FUNDS										
Aging		61,436		8,654,708		8,654,708				61,436
Children & Youth Serv		38,301		39,832,656		47,355,108		7,522,452		38,301
Community Development		0		3,621,364		3,621,364				0
Council on Chemical Abuse		0		6,138,104		6,142,369		4,265		0
Domestic Relations		2,714		5,019,210		7,061,621		2,042,411		2,714
Emergency 911 Systems spen	dable	2,468,599		13,136,301		17,653,621		2,601,699		552,978
nonspen	dable	2,600,633								2,397,572
Health Choices		0		118,890,007		118,890,007				0
Human Services		17,775		947,067		947,067				17,775
Job Training		990,295		4,774,179		4,774,179				990,295
Liquid Fuels		5,829,210		7,828,051		7,840,235				5,817,026
MH/DD		4,167		16,083,083		16,862,639		779,556		4,167
Special Legislation		2,928,544	_	4,390,456		4,592,720	_		_	2,726,280
<b>Total Special Revenue Funds</b>	\$	14,941,674	\$	229,315,186	\$	244,395,638	\$	12,950,383	\$	12,608,544
ENTERPRISE FUNDS										
Berks County Residential Center		6,745,190		9,607,433		9,353,030		(328,506)		6,671,087
Berks Heim		7,784,047	_	51,681,923		51,151,736	_	(633,731)	_	7,680,503
<b>Total Enterprise Funds</b>	\$	14,529,237	\$	61,289,356	\$	60,504,766	\$	(962,237)	\$	14,351,590
Total Designated/Undesignated Fund Balance Without Capital Projects Fund	\$	169,360,664	\$_	519,449,793	\$	532,269,924	\$_	(962,237)	\$_	155,375,236
Capital Projects Fund	\$	0	\$	0	1	332,516	\$	0	\$	(332,516)
Totals	\$	169,360,664	\$	519,449,793	\$	532,602,440	\$	(962,237)	\$	155,042,720

Conversion Pay \$ 52,131   Inventories & Pre-Paids 1,523,563   1,575,694    Committed General Fund Balance: (5)   Farmland Preservation 79,009   2018 Capital Projects 0   Services Ctr Parking Garage 302,133   222 Corridor 5,000,000   5,381,142    Restricted General Fund Balance: (6)	Non-Spendable General Fund Balance: (4)				
Committed General Fund Balance: (5)  Farmland Preservation 79,009 2018 Capital Projects 0 Services Ctr Parking Garage 302,133 222 Corridor 5,000,000 5,381,142	•	Conversion Pay \$	52,131		
Committed General Fund Balance: (5)  Farmland Preservation 2018 Capital Projects 0 Services Ctr Parking Garage 302,133 222 Corridor 5,000,000 5,381,142		Inventories & Pre-Paids	1,523,563		
2018 Capital Projects 0 Services Ctr Parking Garage 302,133 222 Corridor 5,000,000 5,381,142					1,575,694
2018 Capital Projects 0 Services Ctr Parking Garage 302,133 222 Corridor 5,000,000 5,381,142	C	F I. D	70.000		
Services Ctr Parking Garage       302,133         222 Corridor       5,000,000         5,381,142	Committed General Fund Balance: (5)				
222 Corridor		• /			
5,381,142		0 0			
		222 Corridor	5,000,000		E 201 142
Restricted General Fund Balance: (6)					5,381,142
	Restricted General Fund Balance: (6)				
Hazmat response 1,640,334		Hazmat response	1,640,334		
Act 198 - Courts 271,959		Act 198 - Courts	271,959		
Workers Comp 408,316		Workers Comp	408,316		
Wastewater Treatment Plant 0		Wastewater Treatment Plant	0		
Act 13 Marcellus Shale 526,853		Act 13 Marcellus Shale	526,853		
2,847,462					2,847,462
Assigned General Fund Balance: (7)	Assigned General Fund Balance: (7)				
Environmental Litigation 70,104	Tiongricu General Lana Saminee (1)	Environmental Litigation	70.104		
Divorce Masters 12,877		•			
Health Insurance Reserve 4,000,000		Health Insurance Reserve			
4,082,981					4,082,981
Total Non-Spendable, Committed, Restricted and Assigned Fund Balance at 12/31/18 \$ 13,887,279	Total Non Spondable Committed Postricted or	nd Assigned Fund Balance at 12	/21 /10	φ_	12 887 270
13,001,219	Total Non-Spendable, Committed, Restricted as	nd Assigned Fund Datance at 12/	731/10	Ψ	13,007,279
Budgeted General Fund support of Special Revenue Funds:	Budgeted General Fund support of Special Rev	enue Funds:			
CYS 7,522,452		CYS	7,522,452		
COCA 4,265		COCA	4,265		
Domestic Relations 2,042,411		Domestic Relations	2,042,411		
Emergency 911 Systems 2,601,699		Emergency 911 Systems	2,601,699		
MH/DD 779,556		MH/DD	779,556		
12,950,383				_	12,950,383
Total \$ <u>26,837,662</u>			Total	\$	26,837,662

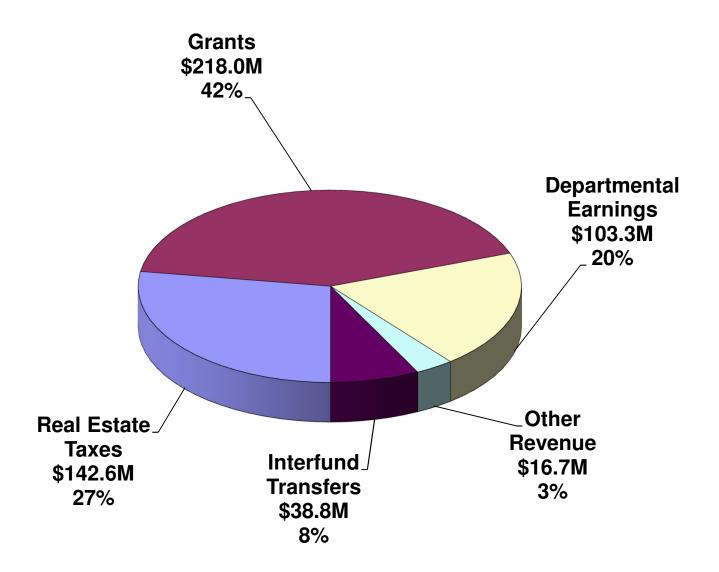
### Footnotes:

- (1) Beginning Fund Balance is based upon 12/31/17 projection of revenues and expenditures by the Budget Office.
- (2) Revenue and Expenditure numbers include indirect and operating transfers.
- (3) Represents uses of General Fund Fund Balance for Special Revenue funds and Depreciation/Capital adjustments required by Accounting Principles for Fund Balance in Enterprise Funds.
- $(4) Non-Spendable \ General \ Fund \ Balance \ represents \ inherently \ nonspendable \ funds.$
- (5) Committed General Fund Balance represents self-imposed limitations set in place prior to the end of the period by the highest level of decision making and that requires formal action at the same level to remove.
- (6) Restricted General Fund Balance represents externally enforceable limitations on use.
- (7) Assigned General Fund Balance represents limitations resulting from intended use, established by the highest level of decision making.

### Notes:

All Special Revenue Fund Balances are Restricted. Berks Heim Fund Balance is Non-spendable. Capital Projects Fund Balance is Restricted.

# 2018 Adopted Budget Revenue by Source



	Rea	1 Estate				Dept'l		Other		Interfund	
	Т	axes		Grants		Earnings		Revenue		Transfers	Totals
General Fund	\$ 142	,553,356		11,601,020		26,901,979		12,689,650		35,099,246	\$ 228,845,251
Special Revenue Fund											
Aging		0		7,859,451		226,800		3,000		565,457	8,654,708
Children & Youth Serv		0		38,902,756		4,000		925,900		0	39,832,656
Community Development		0		3,101,488		519,876		0		0	3,621,364
Council on Chemical Abuse		0		4,412,158		0		0		1,725,946	6,138,104
Domestic Relations		0		4,769,447		249,763		0		0	5,019,210
Emergency 911 Systems		0		0		11,088,662		592,164		1,455,475	13,136,301
Health Choices		0		118,800,000		0		90,007		0	118,890,007
Human Services		0		944,767		0		2,300		0	947,067
Job Training		0		4,605,704		168,475		0		0	4,774,179
Liquid Fuels		0		6,173,451		1,600,000		54,600		0	7,828,051
MH/DD		0		16,067,683		0		15,400		0	16,083,083
Special Legislation		0	_	787,957	-	3,598,656	_	3,843	_	0	4,390,456
Total Special Revenue Funds	\$	0	\$	206,424,862	\$	17,456,232	\$	1,687,214	\$	3,746,878	\$ 229,315,186
Enterprise Funds											
Berks County Residential Center		0		0		7,348,399		2,259,034		0	9,607,433
Berks Heim		0	_	0	_	51,598,047	_	83,876	_	0	51,681,923
<b>Total Enterprise Funds</b>	\$	0	\$	0	\$	58,946,446	\$	2,342,910	\$	0	\$ 61,289,356
Capital Projects Fund											
Capital Projects Fund		0	_	0	_	0	_	0	_	0	0
<b>Total Capital Projects Fund</b>	\$	0	\$_	0	\$_	0	\$_	0	\$_	0	\$ 0
Total 2018 Revenues	\$ 142	,553,356	\$	218,025,882	\$	103,304,657	\$	16,719,774	\$	38,846,124	\$ 519,449,793

#### Notes:

 $Grants\ represent\ federal\ and\ state\ funding\ sources.$ 

 $Dept'l\ Earnings\ represent\ fees\ for\ service\ and\ program\ service\ cost\ reimbursements.$ 

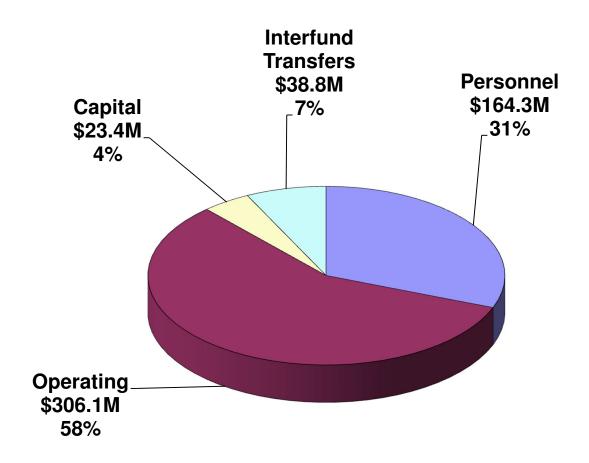
Other Revenue includes items such as interest income, loan proceeds, rental income and mandated client contributions (i.e. social security). Interfund Transfers represent indirect cost allocations and operating transfers.

	ſ	2018 Budget 2017 Budget				2016	2016 2018 vs		
		Adopted		Adopted		Actual	2	2017 Budget	
General Government	Ŀ								
Archives	\$	297,430	\$	283,780	\$	271,343	\$	13,650	
Budget		1,807,324		1,276,627		1,141,863		530,697	
Commissioners		585,695		603,984		622,286		(18,289)	
Controller		2,191,172		2,017,152		1,975,865		174,020	
Election Services		3,000		10,000		2,514		(7,000)	
Facilities		5,199,533		4,985,033		3,187,141		214,500	
<b>Human Resources</b>		2,826,859		2,788,217		2,586,548		38,642	
Information Systems		7,389,615		5,964,632		6,105,141		1,424,983	
Mailroom/Printing		516,407		431,946		379,697		84,461	
Non-Departmental		10,705,337		11,087,434		11,492,201		(382,097)	
Purchasing		700,431		682,723		678,193		17,708	
Real Estate		42,000		42,000		49,036		0	
Recorder of Deeds		2,699,038		2,528,180		2,703,887		170,858	
Solicitor		1,671,438		1,605,322		1,888,854		66,116	
Tax Claim		6,606,228		6,576,725		6,443,505		29,503	
Tax Collectors		67,000		50,500		55,106		16,500	
Telecommunications		179,745		175,626		218,241		4,119	
Treasurer		140,665,078		134,710,030		134,291,280		5,955,048	
Veterans Affairs	_	0		300	_	5,136		(300)	
<b>Total General Government</b>	\$	184,153,330	\$	175,820,211	\$	174,097,837	\$	8,333,119	
Judicial									
Clerk of Courts		1,437,685		1,448,700		1,461,845		(11,015)	
Community Bail Program (BCPS)		65,262		64,580		67,800		682	
Coroner		58,000		56,000		52,655		2,000	
Court Reporters		0		0		0		0	
Courts		1,531,198		1,446,614		1,512,624		84,584	
District Attorney		810,037		814,292		825,022		(4,255)	
District Justices		2,673,970		3,000,168		2,802,001		(326,198)	
Law Library		8,300		8,100		8,995		200	
Prothonotary		2,035,085		2,124,450		2,033,221		(89,365)	
Public Defender		16,000		22,800		18,412		(6,800)	
Register of Wills		1,112,720		1,065,500		1,644,059		47,220	
Sheriff	<u>.</u>	2,036,412		2,020,464	φ.	2,158,279	_	15,948	
Total Judicial	\$	11,784,669	\$	12,071,668	\$	12,584,913	\$_	(286,999)	
Public Safety									
Adult Probation		2,847,385		2,733,287		2,729,800		114,098	
Community Corrections		79,757		106,161		110,582		(26,404)	
County Fire Training		38,252		56,660		28,143		(18,408)	
Emergency Management		567,532		620,753		557,729		(53,221)	
Jail System		2,958,421		2,606,264		3,689,588		352,157	
Juvenile Probation		6,832,513		7,044,224		6,540,661		(211,711)	
RIP Offenders Grant		386,387		386,929		243,836		(542)	
Total Public Safety	\$	13,710,247	\$		\$	13,900,339	\$	155,969	
· · · · · · · · · · · · · · · · · · ·		-, -,	~	- ,,	<i>-</i>	-,,	· -	/	

	Г	2018 Budget	2017 Budget		2016		2018 vs
		Adopted	Adopted		Actual		2016 vs 2017 Budget
Human Services	Ļ						zaaget
Aging		8,654,708	8,663,945		9,856,507		(9,237)
Children & Youth Serv		39,832,656	39,298,562		36,718,151		534,094
Council on Chemical Abuse		6,138,104	5,966,658		6,563,206		171,446
Domestic Relations		5,019,210	5,036,326		4,506,438		(17,116)
Health Choices		118,890,007	105,040,000		102,873,104		13,850,007
Human Services		947,067	2,134,193		3,644,907		(1,187,126)
Job Training		4,774,179	4,911,816		5,529,985		(137,637)
MH/DD		16,083,083	15,711,717		16,874,366		371,366
<b>Total Human Services</b>	\$	200,339,014	\$ 186,763,217	\$	186,566,664	\$	13,575,797
	=			=		=	
Public Works							
Solid Waste/Recycling	_	3,732,843	3,607,735	_	3,795,132	_	125,108
Total Public Works	\$	3,732,843	\$ 3,607,735	\$	3,795,132	\$_	125,108
Community & Economic Devlpmnt.							
Ag & Land Preservation		200	200		1,000,100		0
Agricultural Extension		0	0		0		0
Community Development		3,621,364	4,248,788		3,318,225		(627,424)
GREP		0	0		0		0
Planning		708,073	756,838		766,617		(48,765)
RACC		0	0		0	. –	0
Total Community & Economic Devl	\$	4,329,637	\$ 5,005,826	\$	5,084,942	\$_	(676,189)
Cultural/Recreation							
County Library Systems		1,366,145	1,366,145		1,358,795		0
Parks System		511,179	553,914		2,081,465		(42,735)
Total Cultural/Recreation	\$	1,877,324	\$ 1,920,059	\$	3,440,260	\$	(42,735)
,	· =	· ,		•	<u> </u>		
Miscellaneous							
County Farm		33,957	34,207		33,957		(250)
BH Contribution to GF		7,439,000	6,260,000		4,945,007		1,179,000
Insurance		2,309,809	2,548,391		1,812,756		(238,582)
Liquid Fuels		7,828,051	5,925,894		11,977,361		1,902,157
Security		1,020,571	1,040,867		1,017,733		(20,296)
Special Legislation		4,390,456	4,234,714		4,418,522		155,742
<b>Total Miscellaneous</b>	\$	23,021,844	\$ 20,044,073	\$	24,205,336	\$	2,977,771

	2018 Budget	2017 Budget	2016	2018 vs
	Adopted	Adopted	Actual	2017 Budget
Debt Service	-			
Debt Service	2,075,228	2,097,821	11,913,646	(22,593)
Total Debt Service	\$ 2,075,228	\$ 2,097,821	\$ 11,913,646	\$ (22,593)
Berks County Residential Center				
<b>Berks County Residential Center</b>	9,607,433	9,164,566	10,045,439	442,867
Total Berks County Residential Center	\$ 9,607,433	\$ 9,164,566	\$ 10,045,439	\$ 442,867
Berks Heim				
Berks Heim	51,681,923	50,528,778	47,860,525	1,153,145
Total Berks Heim	\$ 51,681,923	\$ 50,528,778	\$ 47,860,525	\$ 1,153,145
Emergency 911 Systems				
<b>Emergency 911 Systems</b>	13,136,301	15,901,731	18,248,479	(2,765,430)
<b>Total Emergency 911 Systems</b>	\$ 13,136,301	\$ 15,901,731	\$ 18,248,479	\$ (2,765,430)
Capital Projects Fund				
Capital Projects Fund	0	0	80,056	0
<b>Total Capital Projects Fund</b>	\$ 0	\$ 0	\$ 80,056	\$ 0
Total Revenues By Department				
By Function	\$ 519,449,793	\$ 496,479,963	\$ 511,823,568	\$ 22,969,830

## **2018 Adopted Budget Expenditures by Type**



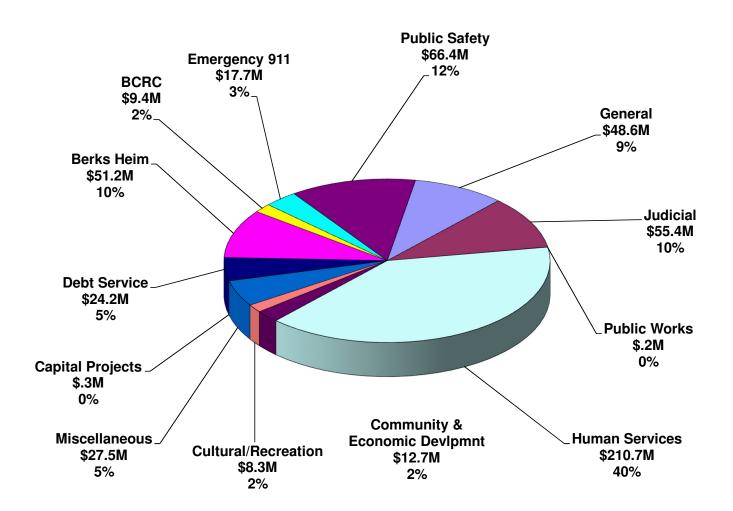
	ſ			Operating				Interfund	
		Personnel		Expenses		Capital		Transfers	Totals
General Fund	\$	100,092,943	\$	86,877,097	\$	13,398,119	\$	27,001,361	\$ 227,369,520
Special Revenue Funds									
Aging		2,477,859		4,957,589		0		1,219,260	8,654,708
Children & Youth Serv		11,751,521		33,486,908		10,568		2,106,111	47,355,108
Community Development		0		3,621,364		0		0	3,621,364
Council on Chemical Abuse		0		6,138,104		0		4,265	6,142,369
Domestic Relations		5,916,557		225,805		73,495		845,764	7,061,621
Emergency 911 Systems		6,590,907		6,716,934		2,250,000		2,095,780	17,653,621
Health Choices		406,170		118,355,763		0		128,074	118,890,007
Human Services		24,560		903,155		0		19,352	947,067
Job Training		473,646		4,066,621		0		233,912	4,774,179
Liquid Fuels		130,764		753,877		6,855,049		100,545	7,840,235
MH/DD		451,336		16,256,802		0		154,501	16,862,639
Special Legislation	-	0	_	2,914,831	_	0	_	1,677,889	4,592,720
Total Special Revenue Funds	\$	28,223,320	\$	198,397,753	\$	9,189,112	\$	8,585,453	\$ 244,395,638
Enterprise Funds									
Berks County Residential Center		5,506,933		2,220,001		15,905		1,610,191	9,353,030
Berks Heim	-	30,425,535	_	18,595,082	_	482,000	_	1,649,119	51,151,736
Total Enterprise Funds	\$	35,932,468	\$	20,815,083	\$	497,905	\$	3,259,310	\$ 60,504,766
Capital Projects Fund									
Capital Projects Fund		0		0		332,516		0	332,516
Total Capital Projects Fund	\$_	0	\$_	0	\$_	332,516	\$_	0	\$ 332,516
<b>Total 2018 Expenditures</b>	\$_	164,248,731	\$_	306,089,933	\$_	23,417,652	\$_	38,846,124	\$ 532,602,440

### Notes:

Personnel represents wages, fringe, FICA, and workers compensation.

Interfund Transfers represent indirect cost allocations and operating transfers.

### 2018 Adopted Budget Expenditures by Function



Septembry   Sept
Archives   \$ 276.083   \$ 271,614   \$ 277,521   \$ 4,469   Budget   1,610,866   1,360,072   1,364,998   250,794   Commissioners   1,660,784   1,736,981   1,736,094   (76,197)   Controller   2,367,543   2,262,711   2,181,354   104,832   Election Services   3,443,410   1,962,434   1,868,396   1,480,976   Facilities   15,964,420   15,081,379   11,823,302   883,041   Fleet Management   2,801   3,234   4,403   (433)   44331   4403   44331   4403   44331   4403   44331   4403   4
Budget         1,610,866         1,360,072         1,364,998         250,794           Commissioners         1,660,784         1,736,981         1,736,094         (76,197)           Controller         2,367,543         2,262,711         2,181,354         10,4832           Election Services         3,443,410         1,962,434         1,868,396         1,480,976           Facilities         15,964,420         15,081,379         11,823,302         883,041           Fleet Management         2,801         3,234         4,403         (433)           Human Resources         3,512,542         3,535,400         3,279,668         (22,918)           Information Systems         8,846,111         7,704,252         6,328,371         1,141,859           Mailroom/Printing         510,102         465,368         518,742         44,734           Purchasing         817,364         782,902         645,047         3,462           Real Estate         3,432,126         3,443,503         2,520,339         (11,377,463           Real Estate         3,432,126         3,443,503         2,520,339         (11,377,463           Tax Calim         887,344         832,227         756,006         55,117           Tax Calim
Commissioners         1,660,784         1,736,981         1,736,094         (76,197)           Controller         2,367,543         2,262,711         2,181,354         104,832           Election Services         3,443,410         1,962,434         1,868,396         1,480,976           Facilities         15,964,420         15,081,379         11,823,302         883,041           Fleet Management         2,801         3,234         4,403         (433)           Human Resources         3,512,542         3,535,460         3,279,668         (22,918)           Information Systems         8,846,111         7,704,252         6,328,371         1,141,859           Mailroom/Printing         510,102         465,368         518,742         44,734           Purchasing         817,364         782,902         645,047         3,462           Real Estate         3,432,126         3,443,503         2,520,339         (11,377)           Recorder of Deeds         1,184,587         1,217,149         1,129,123         (32,562,50)           Solicitor         1,831,439         1,613,976         1,714,658         217,463           Tax Collectors         488,099         445,986         459,765         42,113           Telecomm
Controller         2,367,543         2,262,711         2,181,354         104,832           Election Services         3,443,410         1,962,434         1,868,396         1,480,976           Facilities         15,964,420         15,081,379         11,823,302         883,041           Fleet Management         2,801         3,234         4,403         (433)           Human Resources         3,512,542         3,535,460         3,279,668         (22,918)           Information Systems         8,846,111         7,704,252         6,328,371         1,141,859           Mailroon/Printing         510,102         465,368         518,742         44,734           Purchasing         817,364         782,902         645,047         34,462           Real Estate         3,432,126         3,443,503         2,520,339         (11,377)           Recorder of Deeds         1,184,587         1,217,149         1,129,123         (32,562)           Solicitor         1,831,439         1,613,976         1,714,658         217,463           Tax Calim         887,344         8832,227         756,006         55,117           Tax Collectors         488,099         445,986         459,765         42,113           Telecommunications
Election Services   3,443,410   1,962,434   1,868,396   1,480,976   Facilities   15,964,420   15,081,379   11,823,302   883,041   Fleet Management   2,801   3,234   4,403   (433)   Human Resources   3,512,542   3,535,460   3,279,668   (22,918)   Information Systems   8,846,111   7,704,252   6,328,371   1,141,859   Mailroom/Printing   510,102   465,368   518,742   44,734   Purchasing   817,364   782,902   645,047   34,462   Real Estate   3,432,126   3,443,503   2,520,339   (11,377)   Recorder of Deeds   1,184,587   1,217,149   1,129,123   (32,562)   Solicitor   1,831,439   1,613,976   1,714,658   217,463   Tax Claim   887,344   832,227   756,006   55,117   Tax Collectors   488,099   445,986   459,765   42,113   Telecommunications   253,233   240,289   205,146   12,944   Treasurer   886,847   860,390   827,728   26,457   Veterans Affairs   633,929   596,461   607,739   37,468   Total General Government   \$48,609,630   \$44,416,388   \$38,248,400   \$4,193,242   Judicial   Coroner   1,617,797   1,452,357   1,466,606   165,440   Court Reporters   2,393,825   2,309,331   2,444,818   84,494   Courts   9,788,487   9,788,970   8,863,456   2,517   District Attorney   11,270,104   10,882,054   10,764,380   388,057   388,057   36,460   3
Facilities
Fleet Management   2,801   3,234   4,403   (433)     Human Resources   3,512,542   3,535,460   3,279,668   (22,918)     Information Systems   8,846,111   7,704,252   6,328,371   1,141,859     Mailroom/Printing   510,102   465,368   518,742   44,734     Purchasing   817,364   782,902   645,047   34,462     Real Estate   3,432,126   3,443,503   2,520,339   (11,377)     Recorder of Deeds   1,184,587   1,217,149   1,129,123   (32,562)     Solicitor   1,831,439   1,613,976   1,714,658   217,463     Tax Claim   887,344   832,227   756,006   55,117     Tax Collectors   488,099   445,986   459,765   42,113     Telecommunications   253,233   240,289   205,146   12,944     Treasurer   886,847   860,390   827,728   26,457     Veterans Affairs   633,929   596,461   607,739   37,468     Total General Government   48,609,630   44,416,388   838,248,400   \$ 4,193,242    Judicial   Coroner   1,617,797   1,452,357   1,466,606   165,440     Court Reporters   2,293,825   2,309,331   2,444,818   84,494     Courts   9,788,487   9,785,970   8,863,456   2,517     District Attorney   11,270,104   10,882,054   10,764,380   388,050
Human Resources   3,512,542   3,535,460   3,279,668   (22,918)   Information Systems   8,846,111   7,704,252   6,328,371   1,141,859   Mailroom/Printing   510,102   465,368   518,742   44,734   Purchasing   817,364   782,902   645,047   34,462   782,602   782,0039   (11,377)   Real Estate   3,432,126   3,443,503   2,520,339   (11,377)   Recorder of Deeds   1,184,887   1,217,149   1,129,123   (32,562)   50licitor   1,831,439   1,613,976   1,714,658   217,463   Tax Calim   887,344   832,227   756,006   55,117   Tax Collectors   488,099   445,986   459,765   42,113   Telecommunications   253,233   240,289   205,146   12,944   Treasurer   886,847   860,390   827,728   26,457   Veterans Affairs   633,929   596,461   607,739   37,468   Total General Government   48,609,630   44,416,388   38,248,400   4,193,242   Judicial   Cerk of Courts   2,703,955   2,665,655   2,443,947   38,300   Community Bail Program (BCPS)   680,636   673,462   639,056   7,174   Coroner   1,617,797   1,452,357   1,466,606   165,440   Court Reporters   2,393,825   2,309,331   2,444,818   84,494   Courts   9,788,487   9,785,970   8,863,456   2,517   District Attorney   11,270,104   10,882,054   10,764,380   388,050
Information Systems
Mailroom/Printing         510,102         465,368         518,742         44,734           Purchasing         817,364         782,902         645,047         34,462           Real Estate         3,432,126         3,443,503         2,520,339         (11,377)           Recorder of Deeds         1,184,587         1,217,149         1,129,123         32,562           Solicitor         1,831,439         1,613,976         1,714,658         217,463           Tax Claim         887,344         832,227         756,006         55,117           Tax Collectors         488,099         445,986         459,765         42,113           Telecommunications         253,233         240,289         205,146         12,944           Treasurer         886,847         860,390         827,728         26,457           Veterans Affairs         633,929         596,461         607,739         37,468           Total General Government         \$ 48,609,630         \$ 44,416,388         \$ 38,248,400         \$ 4,193,242           Judicial           Clerk of Courts         2,703,955         2,665,655         2,443,947         38,300           Clerk of Courts         2,703,955         2,665,655         2,443,9
Purchasing         817,364         782,902         645,047         34,462           Real Estate         3,432,126         3,443,503         2,520,339         (11,377)           Recorder of Deeds         1,184,587         1,217,149         1,129,123         (32,562)           Solicitor         1,831,439         1,613,976         1,714,658         217,463           Tax Claim         887,344         832,227         756,006         55,117           Tax Collectors         488,099         445,986         459,765         42,113           Telecommunications         253,233         240,289         205,146         12,944           Treasurer         886,847         860,390         827,728         26,457           Veterans Affairs         633,929         596,461         607,739         37,468           Total General Government         48,609,630         44,416,388         38,248,400         4,193,242           Judicial         Clerk of Courts         2,703,955         2,665,655         2,443,947         38,300           Community Bail Program (BCPS)         680,636         673,462         639,056         7,174           Coroner         1,617,797         1,452,357         1,466,606         165,440
Real Estate         3,432,126         3,443,503         2,520,339         (11,377)           Recorder of Deeds         1,184,587         1,217,149         1,129,123         (32,562)           Solicitor         1,831,439         1,613,976         1,714,658         217,463           Tax Claim         887,344         832,227         756,006         55,117           Tax Collectors         488,099         445,986         459,765         42,113           Telecommunications         253,233         240,289         205,146         12,944           Treasurer         886,847         860,390         827,728         26,457           Veterans Affairs         633,929         596,461         607,739         37,468           Total General Government         48,609,630         44,416,388         38,248,400         41,193,242           Judicial         Clerk of Courts         2,703,955         2,665,655         2,443,947         38,300           Community Bail Program (BCPS)         680,636         673,462         639,056         7,174           Coroner         1,617,797         1,452,357         1,466,606         165,440           Court Reporters         2,393,825         2,309,331         2,444,818         84,494
Recorder of Deeds
Solicitor
Tax Claim         887,344         832,227         756,006         55,117           Tax Collectors         488,099         445,986         459,765         42,113           Telecommunications         253,233         240,289         205,146         12,944           Treasurer         886,847         860,390         827,728         26,457           Veterans Affairs         633,929         596,461         607,739         37,468           Total General Government         48,609,630         44,416,388         38,248,400         4,193,242           Judicial         Clerk of Courts         2,703,955         2,665,655         2,443,947         38,300           Community Bail Program (BCPS)         680,636         673,462         639,056         7,174           Coroner         1,617,797         1,452,357         1,466,606         165,440           Courts         9,788,487         9,785,970         8,863,456         2,517           District Attorney         11,270,104         10,882,054         10,764,380         388,050
Tax Collectors         488,099         445,986         459,765         42,113           Telecommunications         253,233         240,289         205,146         12,944           Treasurer         886,847         860,390         827,728         26,457           Veterans Affairs         633,929         596,461         607,739         37,468           Total General Government         \$48,609,630         \$44,416,388         \$38,248,400         \$4,193,242           Judicial           Clerk of Courts         2,703,955         2,665,655         2,443,947         38,300           Community Bail Program (BCPS)         680,636         673,462         639,056         7,174           Coroner         1,617,797         1,452,357         1,466,606         165,440           Court Reporters         2,393,825         2,309,331         2,444,818         84,494           Courts         9,788,487         9,785,970         8,863,456         2,517           District Attorney         11,270,104         10,882,054         10,764,380         388,050
Telecommunications   253,233   240,289   205,146   12,944     Treasurer   886,847   860,390   827,728   26,457     Veterans Affairs   633,929   596,461   607,739   37,468     Total General Government   \$ 48,609,630   \$ 44,416,388   \$ 38,248,400   \$ 4,193,242     Udicial   Clerk of Courts   2,703,955   2,665,655   2,443,947   38,300     Community Bail Program (BCPS)   680,636   673,462   639,056   7,174     Coroner   1,617,797   1,452,357   1,466,606   165,440     Court Reporters   2,393,825   2,309,331   2,444,818   84,494     Courts   9,788,487   9,785,970   8,863,456   2,517     District Attorney   11,270,104   10,882,054   10,764,380   388,050
Treasurer         886,847         860,390         827,728         26,457           Veterans Affairs         633,929         596,461         607,739         37,468           Total General Government         48,609,630         44,416,388         38,248,400         4,193,242           Judicial           Clerk of Courts         2,703,955         2,665,655         2,443,947         38,300           Community Bail Program (BCPS)         680,636         673,462         639,056         7,174           Coroner         1,617,797         1,452,357         1,466,606         165,440           Court Reporters         2,393,825         2,309,331         2,444,818         84,494           Courts         9,788,487         9,785,970         8,863,456         2,517           District Attorney         11,270,104         10,882,054         10,764,380         388,050
Veterans Affairs         633,929         596,461         607,739         37,468           Total General Government         \$ 48,609,630         \$ 44,416,388         \$ 38,248,400         \$ 4,193,242           Judicial           Clerk of Courts         2,703,955         2,665,655         2,443,947         38,300           Community Bail Program (BCPS)         680,636         673,462         639,056         7,174           Coroner         1,617,797         1,452,357         1,466,606         165,440           Court Reporters         2,393,825         2,309,331         2,444,818         84,494           Courts         9,788,487         9,785,970         8,863,456         2,517           District Attorney         11,270,104         10,882,054         10,764,380         388,050
Total General Government         \$ 48,609,630         \$ 44,416,388         \$ 38,248,400         \$ 4,193,242           Judicial         Clerk of Courts         2,703,955         2,665,655         2,443,947         38,300           Community Bail Program (BCPS)         680,636         673,462         639,056         7,174           Coroner         1,617,797         1,452,357         1,466,606         165,440           Court Reporters         2,393,825         2,309,331         2,444,818         84,494           Courts         9,788,487         9,785,970         8,863,456         2,517           District Attorney         11,270,104         10,882,054         10,764,380         388,050
Clerk of Courts         2,703,955         2,665,655         2,443,947         38,300           Community Bail Program (BCPS)         680,636         673,462         639,056         7,174           Coroner         1,617,797         1,452,357         1,466,606         165,440           Court Reporters         2,393,825         2,309,331         2,444,818         84,494           Courts         9,788,487         9,785,970         8,863,456         2,517           District Attorney         11,270,104         10,882,054         10,764,380         388,050
Clerk of Courts         2,703,955         2,665,655         2,443,947         38,300           Community Bail Program (BCPS)         680,636         673,462         639,056         7,174           Coroner         1,617,797         1,452,357         1,466,606         165,440           Court Reporters         2,393,825         2,309,331         2,444,818         84,494           Courts         9,788,487         9,785,970         8,863,456         2,517           District Attorney         11,270,104         10,882,054         10,764,380         388,050
Clerk of Courts         2,703,955         2,665,655         2,443,947         38,300           Community Bail Program (BCPS)         680,636         673,462         639,056         7,174           Coroner         1,617,797         1,452,357         1,466,606         165,440           Court Reporters         2,393,825         2,309,331         2,444,818         84,494           Courts         9,788,487         9,785,970         8,863,456         2,517           District Attorney         11,270,104         10,882,054         10,764,380         388,050
Community Bail Program (BCPS)         680,636         673,462         639,056         7,174           Coroner         1,617,797         1,452,357         1,466,606         165,440           Court Reporters         2,393,825         2,309,331         2,444,818         84,494           Courts         9,788,487         9,785,970         8,863,456         2,517           District Attorney         11,270,104         10,882,054         10,764,380         388,050
Coroner         1,617,797         1,452,357         1,466,606         165,440           Court Reporters         2,393,825         2,309,331         2,444,818         84,494           Courts         9,788,487         9,785,970         8,863,456         2,517           District Attorney         11,270,104         10,882,054         10,764,380         388,050
Court Reporters         2,393,825         2,309,331         2,444,818         84,494           Courts         9,788,487         9,785,970         8,863,456         2,517           District Attorney         11,270,104         10,882,054         10,764,380         388,050
Courts         9,788,487         9,785,970         8,863,456         2,517           District Attorney         11,270,104         10,882,054         10,764,380         388,050
<b>District Attorney</b> 11,270,104 10,882,054 10,764,380 388,050
•
D: ( ' ( T
<b>District Justices</b> 9,332,347 9,297,225 8,971,904 35,122
<b>Law Library</b> 645,560 647,994 595,996 (2,434)
<b>Prothonotary</b> 2,517,002 2,434,645 2,445,334 82,357
Public Defender         3,490,145         3,484,974         3,270,059         5,171
<b>Register of Wills</b> 1,083,197 1,049,307 1,041,971 33,890
Sheriff 9,886,199 9,606,109 9,620,463 280,090
Total Judicial         \$ 55,409,254         \$ 54,289,083         \$ 52,567,990         \$ 1,120,171
Public Safety
Adult Probation         8,070,207         7,661,664         7,502,210         408,543           0.000,570         0.
Community Corrections 2,329,599 2,140,342 2,763,670 189,257
County Fire Training 305,342 374,546 500,508 (69,204)
Emergency Management 1,568,360 1,474,562 1,321,340 93,798
Jail System         38,832,958         35,372,489         34,223,428         3,460,469
Juvenile Probation 14,939,084 15,202,283 14,462,742 (263,199)
RIP Offenders Grant 386,387 386,929 243,836 (542)
Total Public Safety         \$ 66,431,937         \$ 62,612,815         \$ 61,017,734         \$ 3,819,122

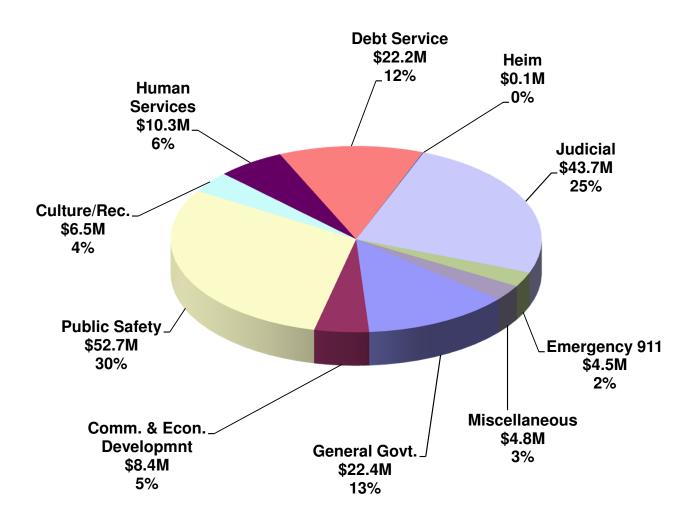
	2018 Budget	2017 Budget	2016	2018 vs
	Adopted	Adopted	Actual	2017 Budget
Human Services				
Aging	8,654,708	8,663,945	9,845,695	(9,237)
Children & Youth Serv	47,355,108	46,162,595	44,445,740	1,192,513
Council on Chemical Abuse	6,142,369	5,969,074	6,563,632	173,295
Domestic Relations	7,061,621	6,924,570	6,381,971	137,051
Health Choices	118,890,007	105,040,000	102,873,104	13,850,007
Human Services	947,067	2,134,193	3,644,907	(1,187,126)
Job Training	4,774,179	4,911,816	5,197,809	(137,637)
MH/DD	16,862,639	16,468,065	17,706,856	394,574
Total Human Services	\$ 210,687,698	\$ 196,274,258	\$ 196,659,714	\$ 14,413,440
Public Works				
Solid Waste/Recycling	241,566	308,947	1,126,061	(67,381)
Total Public Works	\$ 241,566	\$ 308,947	\$ 1,126,061	\$ (67,381)
Community & Economic Devlpmnt.				
Ag & Land Preservation	1,382,361	1,360,279	1,462,817	22,082
Agricultural Extension	556,921	548,406	542,485	8,515
(2) Community Development	3,621,364	4,248,788	3,290,111	(627,424)
(1) GREP	300,000	300,000	700,000	0
Planning	1,826,461	1,766,930	1,633,553	59,531
RACC	3,250,000	3,250,000	3,100,000	0
(3) Miscellaneous	1,745,946	1,745,946	1,745,946	0
Total Community & Economic Devl	\$ 12,683,053	\$ 13,220,349	\$ 12,474,912	\$ (537,296)
Cultural/Recreation				
County Library Systems	4,494,519	4,524,420	4,689,041	(29,901)
Parks System	3,855,612	3,680,927	4,951,053	174,685
Total Cultural/Recreation	\$ 8,350,131	\$ 8,205,347	\$ 9,640,094	\$ 144,784
Miscellaneous				
Contingency General	4,329,604	2,029,985	0	2,299,619
IGT Contribution	7,438,642	6,256,370	4,945,007	1,182,272
Insurance	2,010,420	1,948,994	1,500,320	61,426
Liquid Fuels	7,840,235	4,463,434	11,498,956	3,376,801
Security	1,240,936	1,669,535	1,338,514	(428,599)
Special Legislation	4,592,720	4,201,101	4,359,492	391,619
Total Miscellaneous	\$ 27,452,557	\$ 20,569,419	\$ 23,642,289	\$ 6,883,138

	Γ	2018 Budget Adopted	2017 Budget Adopted	2016 Actual	2	2018 vs 2017 Budget
Debt Service	_					
Debt Service		24,245,711	24,253,939	48,996,464		(8,228)
Total Debt Service	\$	24,245,711	\$ 24,253,939	\$ 48,996,464	\$	(8,228)
Berks County Residential Center						
Berks County Residential Center		9,353,030	8,984,660	8,966,416		368,370
Total Berks County Residential Center	\$	9,353,030	\$ 8,984,660	\$ 8,966,416	\$	368,370
Berks Heim						
Berks Heim		51,151,736	48,115,360	46,866,564		3,036,376
Total Berks Heim	\$	51,151,736	\$ 48,115,360	\$ 46,866,564	\$	3,036,376
Emergency 911 System						
Emergency 911 Systems		17,653,621	18,865,770	11,570,859		(1,212,149)
<b>Total Emergency 911 System</b>	\$	17,653,621	\$ 18,865,770	\$ 11,570,859	\$	(1,212,149)
Capital Projects Fund						
Capital Projects Fund		332,516	0	2,143,152		332,516
Total Capital Projects	\$	332,516	\$ 0	\$ 2,143,152	\$	332,516
Total Expenses By Department						
By Function	\$	532,602,440	\$ 500,116,335	\$ 513,920,649	\$	32,486,105

#### **Footnotes:**

- (1) The County will direct BCIDA to forward half of the 2017/2018 LEDA funds to GREP (Greater Reading Economic Partnership) and the County will match \$1 per \$1 collected of non-governmental support by GREP to a maximum of \$200,000.
- (2) The County is a sponsor of RACC. The 2018 funding is \$3.25M for Operations and \$150K for specified Capital Projects funded by the Berks County Redevelopment Authority.
- (3) Consistent with prior years, this includes \$20,000 and \$1,725,946 of General Fund contributions to DID and Drug and Alcohol Programs (COCA), respectively.

### 2018 Adopted Budget Consumption of Taxes and Fund Balance By Function



<u>Function</u>	Total <u>Revenues</u>	Total <u>Expenditures</u>	Total <u>Adjustments</u>	Special Revenue/Enterprise/ Capital Project Fund <u>Balance Used</u>	General Fund Reserve/Taxes/Net Dept. Earnings used per <u>Dept.</u>	Taxes <u>Budgeted</u>
General Government	Amt.	Amt.		Amt.	Amt.	Amt.
<sup>2</sup> Budget	_			-	-	
Commissioners	585,695	1,660,784		0	(1,075,089)	
Controller	2,191,172	2,367,543		0	(176,371)	
Election Services	3,000	3,443,410		0	(3,440,410)	
Facilities Fleet Management	5,199,533 0	15,964,420 2,801		0	(10,764,887) (2,801)	
Human Resources	2,826,859	3,512,542		0	(685,683)	
Information Systems	7,389,615	8,846,111		0	(1,456,496)	
<sup>2</sup> Mailroom	7,309,013	-		_	(1,430,470)	
<sup>2</sup> Non-Departmental	_	_		_	_	
Purchasing	700,431	817,364		0	(116,933)	
Real Estate	42,000	3,432,126		0	(3,390,126)	
Recorder of Deeds	42,000	-		_	(3,390,120)	
Solicitor	1,671,438	1,831,439		0	(160,001)	
Tax Claim	1,071,436	1,031,439		U	(100,001)	4,206,798
Tax Collectors	67,000	488,099		- 0	(421,099)	4,206,798
Telecommunications					•	
Telecommunications  Treasurer	179,745	253,233		0	(73,488)	100.046 550
	-	-		-	- ((00,000)	138,346,558
Veterans Affairs	0	633,929		0	(633,929)	1.10 550 056
Total General Government Function	20,856,488	43,253,801		0	(22,397,313)	142,553,356
<u>Judicial</u>						
Clerk of Courts	1,437,685	2,703,955		0	(1,266,270)	
Community Bail Program (BCPS)	65,262	680,636		0	(615,374)	
Coroner	58,000	1,617,797		0	(1,559,797)	
Court Reporters	0	2,393,825		0	(2,393,825)	
Courts	1,531,198	9,788,487		0	(8,257,289)	
District Attorney	810,037	11,270,104		0	(10,460,067)	
District Justices	2,673,970	9,332,347		0	(6,658,377)	
Law Library	8,300	645,560		0	(637,260)	
Prothonotary	2,035,085	2,517,002		0	(481,917)	
Public Defender	16,000	3,490,145		0	(3,474,145)	
Register of Wills	-	_		-	-	
Sheriff	2,036,412	9,886,199		0	(7,849,787)	
Total Judicial Function	10,671,949	54,326,057		0	(43,654,108)	
Public Safety						
Adult Probation	2,847,385	8,070,207		0	(5,222,822)	
Community Corrections	79,757	2,329,599		0	(2,249,842)	
County Fire Training	38,252	305,342		0	(267,090)	
Emergency Management	567,532	1,568,360		0	(1,000,828)	
Jail System	2,958,421	38,832,958		0	(35,874,537)	
Juvenile Probation	6,832,513	14,939,084		0	(8,106,571)	
RIP Offenders Grant	386,387	386,387		0	0	
Total Public Safety Function	13,710,247	66,431,937		0	(52,721,690)	
•	10,710,217	00,131,737		· ·	(02), 21,050)	
Human Services						
Aging	20.922.656	47.2FF 100		_	(7.500.450)	
Children & Youth Serv	39,832,656	47,355,108		0	(7,522,452)	
Council on Chemical Abuse	6,138,104	6,142,369		0	(4,265)	
Domestic Relations	5,019,210	7,061,621		0	(2,042,411)	
Health Choices	_	_		-	_	
Human Services	_	_		-	_	
Job Training	_	_		-	_ 	
MH/DD	16,083,083	16,862,639		0	(779,556)	
Total Human Services Function	67,073,053	77,421,737		0	(10,348,684)	
Public Works						
Solid Waste/Recycling	_	_		-	_	

		Total	Total	Revenue/Enterprise/ Capital Project Fund	Reserve/Taxes/Net Dept. Earnings	Taxes
<u>Function</u>	Revenues	Expenditures	Adjustments	Balance Used	used per <u>Dept.</u>	Budgeted
Total Public Works Function	0	0		0	0	0
Community & Economic Devlpmnt						
Ag & Land Preservation	200	1,382,361		0	(1,382,161)	
Agricultural Extension	0	556,921		0	(556,921)	
<sup>1</sup> Community Development	_	-		-	-	
GREP	0	300,000		0	(300,000)	
Planning	708,073	1,826,461		0	(1,118,388)	
RACC	0	3,250,000		0	(3,250,000)	
Miscellaneous	0	1,745,946		0	(1,745,946)	
Total Commun & Econom Dvlpmnt Function	708,273	9,061,689		0	(8,353,416)	_
Cultural/Recreation						
County Library Systems	1,366,145	4,494,519		0	(3,128,374)	
Parks System	511,179	3,855,612		0	(3,344,433)	
Total Cultural/Recreation Function	1,877,324	8,350,131		0	(6,472,807)	
<u>Miscellaneous</u>						
Contingency General	0	4,329,604		0	(4,329,604)	
<sup>1</sup> County Farm	_	-		-	-	
<sup>2</sup> Insurance	_	-		-	-	
Liquid Fuels	7,828,051	7,840,235		(409)	(11,775)	
Security	1,020,571	1,240,936		0	(220,365)	
Special Legislation	4,390,456	4,592,720		0	(202,264)	
Total Miscellaneous Function	13,239,078	18,003,495		(409)	(4,764,008)	
<u>Debt Service</u>						
Debt Service	2,075,228	24,245,711		0	(22,170,483)	
Total Debt Service Function	2,075,228	24,245,711		0	(22,170,483)	0
Berks County Residential Center						
Berks County Residential Center	9,607,433	9,353,030	328,506	(74,103)	_	
Total Berks County Residential Center	9,607,433	9,353,030	328,506	(74,103)	0	0
Berks Heim						
<sup>1</sup> Berks Heim	51,681,923	51,151,736	633,731	(103,544)	-	
Total Berks Heim Function	51,681,923	51,151,736	633,731	(103,544)	0	0
Emergency 911 System						
Emergency 911 Systems	13,136,301	17,653,621		(2,036,166)	(2,481,154)	
Total Emergency 911 Function	13,136,301	17,653,621		(2,036,166)	(2,481,154)	0
Total Functions w/out Capital Projects	204,637,297	379,252,945	962,237	(2,214,222)	(173,363,663)	142,553,356
Total Tax and General Fund Balance Consumed Total Special Revenue/Enterprise Fund Balance Consumed	(173,363,663)					

Total Special Revenue/Enterprise Fund Balance
Consumed (2,214,222)
Total Tax and Fund Balance Comsumed (175,577,885)

Deficit from Remaining Other Adjustments

Less: Net Dept. Contributions 19,242,161

Total Tax Revenue Consumed 142,553,356

Budget Surplus/(Deficit) (13,782,368)

Notes.

 $<sup>^{\</sup>rm 1}$  In 2018 these operations do not consume taxes or fund balance.

<sup>&</sup>lt;sup>2</sup> In 2018 these operations do not consume taxes or fund balance due to being an internal service department. These costs are allocated to user departments.

