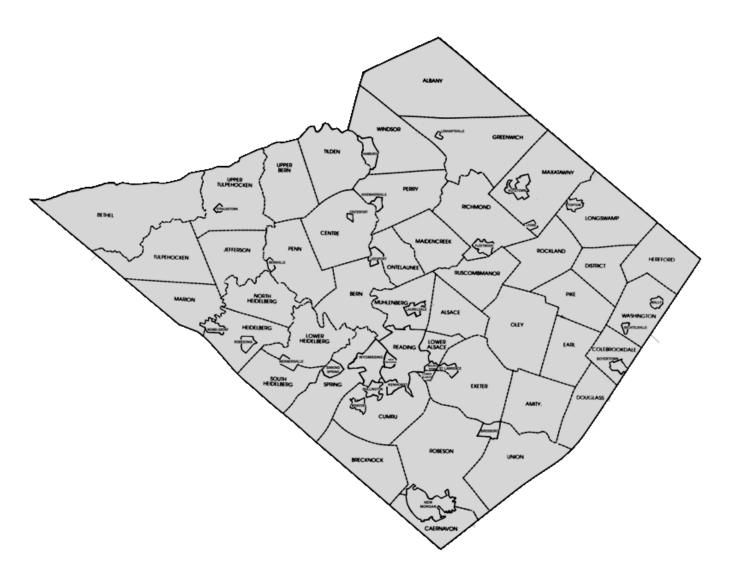
# County of Berks Proposed 2023 Budget

*November* 17<sup>th</sup>, 2022



### TABLE OF CONTENTS

Schedule of 2023 Projected Fund Balance	1 - 2
Chart of 2023 Proposed Budget Revenue by Source	3
Schedule of 2023 Proposed Budget Revenue Sources by Fund	4
Schedule of 2023 Proposed, 2022 Adopted and 2021 Actual Revenues by Function	5 - 7
Chart of 2023 Proposed Budget Expenditures by Type	8
Schedule of 2023 Proposed Budget Expenditures by Type by Fund	9
Chart of 2023 Proposed Budget Expenditures by Function	10
Schedule of 2023 Proposed, 2022 Adopted and 2021 Actual Expenditures by Function	11 - 13
Chart of 2023 Proposed Budget Consumption of Taxes and Fund Balance by Function	14
Schedule of 2023 Proposed Budget Consumption of Taxes and Fund Balance by Function	15 - 16
Chart of 2023 Proposed Budget Consumption of Taxes and Fund Balance by Function Bar Chart	17

		2023 Beginning aund Balance (1)		2023 Budget Revenue (2)	E	2023 Budget xpenditures (2)	I	2023 Budget Adjustments (3)		Proposed 2023 Ending Fund Balance
GENERAL FUND (3)										
Unassigned	\$	141,042,289	\$	269,027,797	\$	227,702,762	\$	(14,051,008)	\$	168,316,316
Non-Spendable (4)		7,513,544		0		0				7,513,544
Committed (5)		44,407,959		81,000		42,293,166				2,195,793
Restricted (6)		3,127,863		617,460		994,903				2,750,420
Assigned (7)		4,015,377	_	172,000	_	172,000	-		_	4,015,377
Total General Fund	\$	200,107,032	\$	269,898,257	\$	271,162,831	\$	(14,051,008)	\$	184,791,450
SPECIAL REVENUE FUNDS										
Aging		442,537		9,814,210		9,434,610				822,137
Children & Youth Serv		71,674		36,286,286		42,395,140		6,108,854		71,674
Community Development		0		9,887,458		9,887,458				0
Council on Chemical Abuse		0		6,813,422		6,816,824		3,402		0
Cares Act / American Recovery Plan		0		29,719,792		29,719,792				0
Domestic Relations		596		5,218,345		7,532,646		2,314,301		596
Emergency 911 Systems - Spendable		0		12,641,449		17,334,962		4,693,513		0
Health Choices		0		159,522,952		159,522,952				0
Human Services		12,229		828,925		828,925				12,229
Job Training		1,887,768		5,839,616		5,839,616				1,887,768
Liquid Fuels		18,163,364		4,142,197		5,222,569		21,268		17,104,260
MH/DD		0		18,655,296		19,564,966		909,670		0
Special Legislation	_	2,064,091	_	4,547,802	_	4,784,712	-		_	1,827,181
<b>Total Special Revenue Funds</b>	\$	22,642,259	\$	303,917,750	\$	318,885,172	\$	14,051,008	\$	21,725,845
ENTERPRISE FUNDS										
Berks County Residential Center										
<b>Unrestricted Net Assets</b>		775,833		8,442,104		8,269,038		(393,968)		554,931
Net Investment in Capital Assets		5,668,216						0		5,668,216
Berks Heim Unrestricted Net Assets		15 702 002		62 761 914		E0 071 060		(1,638,819)		16 952 020
Net Investment in Capital Assets		15,702,003 9,430,615	_	62,761,814	_	59,971,969		723,927	_	16,853,029 10,154,542
Total Enterprise Funds	\$	31,576,667	\$	71,203,918	\$	68,241,007	\$	(1,308,860)	\$	33,230,718
Total Designated/Undesignated Fund Balance	\$	254,325,958	<u> </u>	645,019,925	·	658,289,010	\$	(1,308,860)	<b>\$</b>	239,748,013
Without Capital Projects Fund		·	_	·	_	<u> </u>	-	· · · /		
Capital Projects Fund	\$	0	\$	0		0	\$	0	\$	0
TOTAL ALL FUNDS	\$	254,325,958	\$_	645,019,925	\$_	658,289,010	\$	(1,308,860)	\$_	239,748,013

Non-Spendable General Fund Balance: (4)			
	Conversion Pay \$	29,654	
	Inventories & Pre-Paids	7,483,890	
		_	7,513,544
Committee d Committee d Balances (E)	Farmland Preservation	1 967 405	
Committed General Fund Balance: (5)		1,867,405	
	Services Ctr Parking Garage	328,388	2 105 702
			2,195,793
Restricted General Fund Balance: (6)			
	Hazmat response	2,199,401	
	Act 198 - Courts	244,222	
	Workers Comp	140,162	
	Act 13 Marcellus Shale	166,635	
	_		2,750,420
Assigned General Fund Balance: (7)			
Tibolghed General Fund Balance. (7)	Divorce Masters	15,377	
	Health Insurance Reserve	4,000,000	
	-	1,000,000	4,015,377
Total Non-Spendable, Committed, Restricted a	and Assigned Fund Balance at 12/	31/23	\$ 16,475,134
Budgeted General Fund support of Special Rev	venue Funds:		
0	CYS	6,108,854	
	COCA	3,402	
	Domestic Relations	2,314,301	
	Emergency 911 Systems	4,693,513	
	Liquid Fuels	21,268	
	MH/DD	909,670	
			14,051,008
		Total	\$ 30,526,142

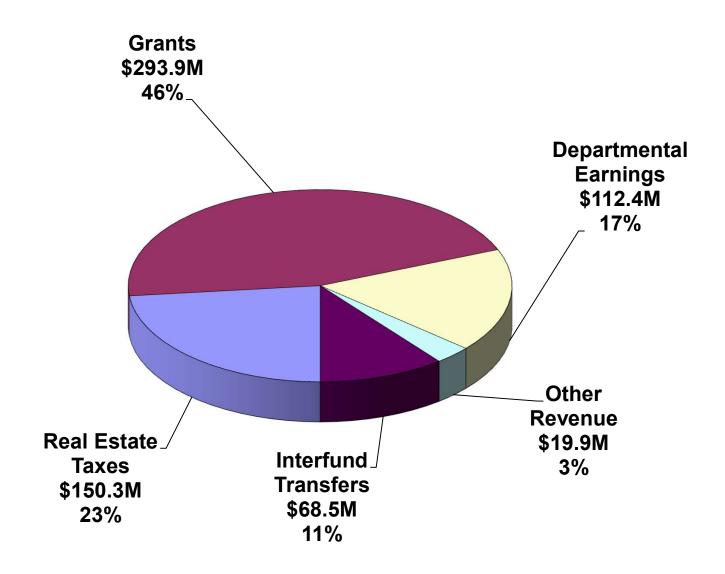
#### Footnotes:

- (1) Beginning Fund Balance is based upon 12/31/22 projection of revenues and expenditures by the Budget Office.
- (2) Revenue and Expenditure numbers include indirect and operating transfers.
- (3) Represents uses of General Fund Fund Balance for Special Revenue funds and Depreciation/Capital adjustments required by Accounting Principles for Fund Balance in Enterprise Funds.
- (4) Non-Spendable General Fund Balance represents inherently nonspendable funds.
- (5) Committed General Fund Balance represents self-imposed limitations set in place prior to the end of the period by the highest level of decision making and that requires formal action at the same level to remove.
- $(6) \ Restricted \ General \ Fund \ Balance \ represents \ externally \ enforceable \ limitations \ on \ use.$
- (7) Assigned General Fund Balance represents limitations resulting from intended use, established by the highest level of decision making.

### Notes:

All Special Revenue Fund Balances are Restricted. Capital Projects Fund Balance is Restricted.

## 2023 Proposed Budget Revenue by Source



	Γ	Real Estate			Dept'l		Other		Interfund		
	L	Taxes		Grants	Earnings		Revenue		Transfers		Totals
General Fund	\$	150,338,905		11,964,254	22,526,705		17,971,683		67,096,710	\$	269,898,257
Special Revenue Fund											
Aging		0		9,647,010	160,050		7,150		0		9,814,210
Children & Youth Serv		0		35,476,780	0		809,506		0		36,286,286
Community Development		0		9,199,958	687,500		0		0		9,887,458
Council on Chemical Abuse		0		4,635,438	0		752,038		1,425,946		6,813,422
Cares Act/American Recovery Plan		0		29,719,792	0		0		0		29,719,792
Domestic Relations		0		5,098,428	119,917		0		0		5,218,345
Emergency 911 Systems		0		0	12,589,061		52,388		0		12,641,449
Health Choices		0		159,459,951	0		63,001		0		159,522,952
Human Services		0		828,225	0		700		0		828,925
Job Training		0		5,484,661	354,955		0		0		5,839,616
Liquid Fuels		0		1,877,410	2,160,060		104,727		0		4,142,197
MH/DD		0		18,650,796	0		4,500		0		18,655,296
Special Legislation	_	0	-	821,538	3,719,054	_	7,210	_	0		4,547,802
Total Special Revenue Funds	\$	0	\$	280,899,987	\$ 19,790,597	\$	1,801,220	\$	1,425,946	\$	303,917,750
Enterprise Funds											
Berks County Residential Center		0		0	8,372,104		70,000		0		8,442,104
Berks Heim	_	0		1,022,107	61,698,479	_	41,228	_	0		62,761,814
Total Enterprise Funds	\$	0	\$	1,022,107	\$ 70,070,583	\$	111,228	\$	0	\$	71,203,918
Capital Projects Fund											
Capital Projects Fund	_	0	-	0	0	_	0	_	0	-	0
<b>Total Capital Projects Fund</b>	\$_	0	\$_	0	\$ 0	\$_	0	\$_	0	\$	0
Total 2023 Revenues	\$_	150,338,905	\$	293,886,348	\$ 112,387,885	\$_	19,884,131	\$_	68,522,656	\$	645,019,925

#### Notes:

Grants represent federal and state funding sources.

Dept'l Earnings represent fees for service and program service cost reimbursements.

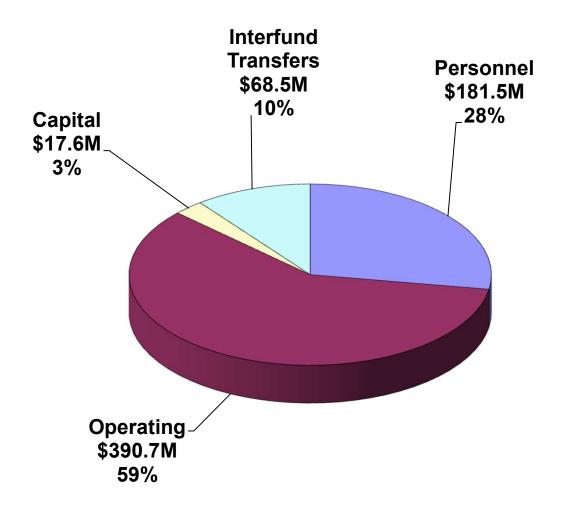
Other Revenue includes items such as interest income, UPI fees, IGT net asset transfer, rental income and mandated client contributions (i.e. social security). Interfund Transfers represent indirect cost allocations and operating transfers.

		2023 Budget Proposed		2022 Budget Adopted		2021 Actual		2023 vs 2022 Budget
General Government	L	•		•				0-1
Archives	\$	322,763	\$	278,378	\$	283,787	\$	44,385
Budget		934,678		1,149,572		1,607,705		(214,894)
Commissioners		510,289		489,165		575,389		21,124
Controller		2,084,894		2,164,438		2,195,946		(79,544)
<b>Election Services</b>		795,803		2,800		12,315		793,003
Facilities		4,814,864		4,307,744		6,330,645		507,120
<b>Human Resources</b>		5,162,598		3,951,431		3,087,053		1,211,167
Information Systems		7,242,301		5,762,330		5,616,943		1,479,971
Mailroom/Printing		485,963		497,661		509,706		(11,698)
Non-Departmental		10,880,057		16,090,345		13,396,706		(5,210,288)
Purchasing		938,968		870,962		894,538		68,006
Real Estate		85,397		44,700		32,323		40,697
Recorder of Deeds		3,389,784		3,001,000		4,121,208		388,784
Solicitor		2,088,961		2,164,506		1,973,122		(75,545)
Tax Claim		6,337,996		6,282,402		6,708,808		55,594
Tax Collectors		39,000		46,000		35,516		(7,000)
Telecommunications		0		173,997		159,779		(173,997)
Treasurer		148,304,665		146,712,733		143,699,698		1,591,932
Veterans Affairs	φ.	0	ф-	0	ф-	706	<sub>ф</sub> -	0
Total General Government	\$ :	194,418,981	\$ =	193,990,164	\$ =	191,241,893	\$ =	428,817
Judicial								
Clerk of Courts		1,124,572		1,507,759		1,393,038		(383,187)
BCPS Pretrial Services		15,800		15,800		13,500		0
Coroner		155,900		155,900		174,015		0
Court Reporters		0		0		0		0
Courts		1,414,964		1,390,315		1,496,831		24,649
District Attorney		1,072,051		1,039,565		961,642		32,486
District Justices		1,827,035		1,824,530		1,748,646		2,505
Law Library		2,425		2,080		2,330		345
Prothonotary		1,580,190		1,972,127		1,591,867		(391,937)
Public Defender		16,000		15,000		19,300		1,000
Register of Wills		1,463,450		1,255,126		1,606,719		208,324
Sheriff	_	1,202,812	_	1,618,678	_	1,216,015	_	(415,866)
Total Judicial	\$ .	9,875,199	\$ =	10,796,880	\$ =	10,223,903	\$ =	(921,681)
Dublic Cafatr								
Public Safety Adult Probation		2 176 422		2 220 276		3,516,010		(212 052)
Community Corrections		3,176,423 0		3,389,276 0				(212,853)
•						0		(11,000)
County Fire Training Emergency Management		28,000 530,764		39,000 586,394		21,186 637,263		(11,000) (55,630)
Jail System		30,186,367		1,718,760		19,937,373		(55,630)
Juvenile Probation		5,852,539		6,655,847		4,748,802		(803,308)
Total Public Safety	\$	39,774,093	\$-	12,389,277	\$-	28,860,634	s <sup>-</sup>	27,384,816
10th 1 house outery	Ψ:	37,11 1,073	Ψ=	12,007,211	Ψ=	_0,000,004	Ψ=	21,004,010

	2023 Budget	2022 Budget	2021	2023 vs
	Proposed	Adopted	Actual	2022 Budget
Human Services	-	•		ŭ
Aging	9,814,210	9,172,261	9,390,560	641,949
Children & Youth Serv	36,286,286	39,721,834	32,794,189	(3,435,548)
Council on Chemical Abuse	6,813,422	6,482,674	6,104,718	330,748
Cares Act / American Recovery Plan	29,719,792	329,476	22,672,906	29,390,316
Domestic Relations	5,218,345	5,404,481	5,047,696	(186,136)
Health Choices	159,522,952	159,521,951	161,018,603	1,001
Human Services	828,925	818,500	889,722	10,425
Job Training	5,839,616	6,387,215	5,899,135	(547,599)
MH/DD	18,655,296	18,094,917	16,588,526	560,379
<b>Total Human Services</b>	\$ 272,698,844	\$ 245,933,309	\$ 260,406,055	\$ 26,765,535
Public Works				
Solid Waste/Recycling	4,347,000	4,754,627	4,995,274	(407,627)
Total Public Works	\$ 4,347,000	\$ 4,754,627	\$ 4,995,274	\$ (407,627)
Community/Economic Development				
Ag & Land Preservation	1,950	0	150,370	1,950
Agricultural Extension	0	0	0	0
Community Development	9,887,458	7,291,212	38,539,558	2,596,246
GRCA	0	0	0	0
Planning	860,886	892,672	839,533	(31,786)
RACC	0	0	0	0
Total Community/Economic Development	\$ 10,750,294	\$ 8,183,884	\$ 39,529,461	\$ 2,566,410
Cultural/Recreation	1 ((0.100	1 404 770	1.507.400	155 401
County Library Systems	1,660,183	1,484,762	1,526,433	175,421
Parks System Total Cultural/Recreation	\$ 2,171,074	\$ 2,004,409	\$ 331,646 \$ 1,858,079	\$\frac{(8,756)}{166,665}
Total Culturay Recreation	2,171,074	<i>Σ,</i> 004,409	1,000,079	100,005
Miscellaneous				
County Farm	35,064	35.064	35.064	0
BH Contribution to GF	14,938,000	9,366,250	9,261,000	5,571,750
Insurance & Unallocated Benefits	2,335,553	2,355,047	2,058,336	(19,494)
Liquid Fuels	4,142,197	3,696,095	3,743,952	446,102
Security	1,140,457	1,015,525	1,053,073	124,932
Special Legislation	4,547,802	4,046,172	4,874,753	501,630
Total Miscellaneous	\$ 27,139,073	\$ 20,514,153	\$ 21,026,178	\$ 6,624,920
		==,011,100	,0_20,1.0	, = =,0==,,=0

	2023 Budget Proposed	2022 Budget Adopted	2021 Actual	2023 vs 2022 Budget
Debt Service	-			•
Debt Service	0	0	1,478,384	0
Total Debt Service	\$ 0	\$ 0	\$ 1,478,384	\$ 0
Berks County Residential Center				
Berks County Residential Center	8,442,104	8,772,370	7,456,553	(330,266)
Total Berks County Residential Center	\$ 8,442,104	\$ 8,772,370	\$ 7,456,553	\$ (330,266)
Berks Heim				
Berks Heim	62,761,814	51,688,553	47,775,595	11,073,261
Total Berks Heim	\$ 62,761,814	\$ 51,688,553	\$ 47,775,595	\$ 11,073,261
Emergency 911 Systems				
Emergency 911 Systems	12,641,449	11,846,273	12,803,579	795,176
<b>Total Emergency 911 Systems</b>	\$ 12,641,449	\$ 11,846,273	\$ 12,803,579	\$ 795,176
Capital Projects Fund				
Capital Projects Fund	0	0	0	0
Total Capital Projects Fund	\$ 0	\$0	\$0	\$ 0
Total Revenues By Department				
By Function	\$ 645,019,925	\$ 570,873,899	\$ 627,655,588	\$ 74,146,026

### **2023 Proposed Budget Expenditures by Type**

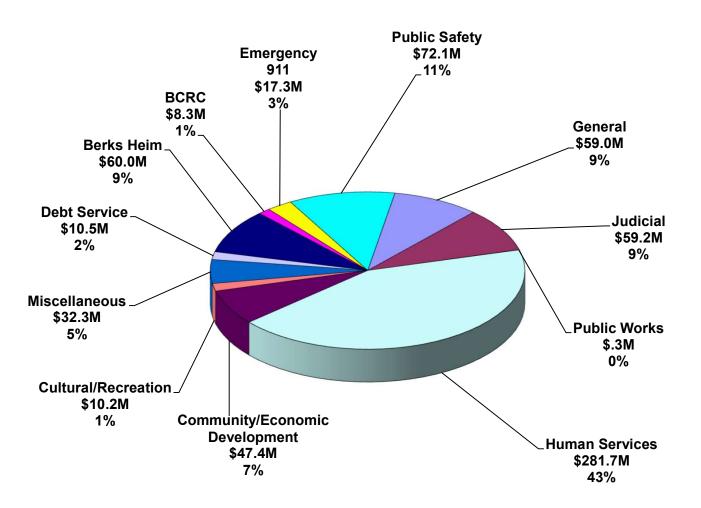


	ſ			Operating				Interfund	
		Personnel		Expenses		Capital		Transfers	Totals
General Fund	\$	113,761,746	\$	116,089,145	\$	12,411,882	\$	28,900,058	\$ 271,162,831
Special Revenue Funds									
Aging		2,976,859		5,832,698		0		625,053	9,434,610
Children & Youth Serv		12,603,547		27,702,087		10,620		2,078,886	42,395,140
Community Development		0		9,887,458		0		0	9,887,458
Council on Chemical Abuse		0		6,813,422		0		3,402	6,816,824
Cares Act / American Recovery Plan		76,883		0		0		29,642,909	29,719,792
Domestic Relations		6,361,010		296,324		0		875,312	7,532,646
<b>Emergency 911 Systems</b>		6,766,167		9,842,129		83,650		643,016	17,334,962
Health Choices		524,331		158,883,762		0		114,859	159,522,952
Human Services		28,561		786,934		0		13,430	828,925
Job Training		594,776		5,143,855		0		100,985	5,839,616
Liquid Fuels		162,846		594,589		4,364,119		101,015	5,222,569
MH/DD		395,087		19,042,470		0		127,409	19,564,966
Special Legislation	-	0		2,851,575	_	0	_	1,933,137	4,784,712
<b>Total Special Revenue Funds</b>	\$	30,490,067	\$	247,677,303	\$	4,458,389	\$	36,259,413	\$ 318,885,172
Enterprise Funds									
Berks County Residential Center		5,721,673		829,719		0		1,717,646	8,269,038
Berks Heim	_	31,555,609		26,046,894	_	723,927	_	1,645,539	59,971,969
Total Enterprise Funds	\$	37,277,282	\$	26,876,613	\$	723,927	\$	3,363,185	\$ 68,241,007
Capital Projects Fund									
Capital Projects Fund		0		0		0		0	0
<b>Total Capital Projects Fund</b>	\$	0	\$_	0	\$_	0	\$_	0	\$ 0
<b>Total 2023 Expenditures</b>	\$	181,529,095	\$	390,643,061	\$_	17,594,198	\$_	68,522,656	\$ 658,289,010

### Notes:

Personnel represents wages, fringe, FICA, and workers compensation, net of employee contributions to healthcare. Interfund Transfers represent indirect cost allocations and operating transfers.

### **2023 Proposed Budget Expenditures by Function**



	2023 Budget	2022 Budget	2021	2023 vs
	Proposed	Adopted	Actual	2023 vs 2022 Budget
General Government				
	\$ 619,390	\$ 298,717	\$ 305,673	\$ 320,673
Budget	1,254,256	1,051,756	1,407,060	202,500
Commissioners	2,841,060	2,900,195	2,532,396	(59,135)
Controller	2,280,347	2,263,372	2,196,742	16,975
Election Services	4,072,468	3,325,306	3,348,585	747,162
Facilities	19,683,587	13,339,675	11,383,009	6,343,912
Fleet Management	102,808	117,842	2,369	(15,034)
Human Resources	6,818,524	4,798,082	5,650,199	2,020,442
Information Systems	9,391,356	9,961,305	5,256,143	(569,949)
Mailroom/Printing	507,778	554,007	508,361	(46,229)
Purchasing	1,053,854	1,029,517	921,701	24,337
Real Estate	3,631,255	3,785,656	3,294,709	(154,401)
Recorder of Deeds	1,170,419	1,250,364	1,133,371	(79,945)
Solicitor	2,423,263	2,326,332	1,916,719	96,931
Tax Claim	1,065,397	989,825	844,633	75,572
Tax Collectors	362,174	530,511	465,689	(168,337)
Telecommunications	78,866	228,478	166,666	(149,612)
Treasurer	950,705	1,043,246	986,844	(92,541)
Veterans Affairs	680,379	657,765	647,137	22,614
Total General Government	\$ 58,987,886	\$ 50,451,951	\$ 43,073,859	\$ 8,535,935
Iudicial				
Clerk of Courts	2,935,057	2,979,635	2,929,739	(44,578)
(4) BCPS Pretrial Services	919,160	1,036,831	1,030,165	(117,671)
Coroner	1,933,031	1,775,684	1,911,892	157,347
Court Reporters	2,591,973	2,668,006	2,646,016	(76,033)
Courts	10,404,520	10,953,818	10,712,717	(549,298)
District Attorney	13,261,080	12,859,213	13,176,728	401,867
District Justices	8,049,614	8,382,434	7,960,789	(332,820)
Law Library	649,994	785,951	785,008	(135,957)
Prothonotary	2,016,485	2,166,593	2,196,398	(150,108)
Public Defender	4,282,497	4,002,851	3,827,746	279,646
Register of Wills	1,215,420	1,185,557	1,103,353	29,863
Sheriff	10,919,253	11,069,113	11,131,924	(149,860)
	\$ 59,178,084	\$ 59,865,686	\$ 59,412,475	\$ (687,602)
				<del></del>
Public Safety				
Adult Probation	10,826,461	10,331,226	9,831,189	495,235
Community Corrections	300,568	177,548	188,668	123,020
County Fire Training	560,595	339,230	307,628	221,365
Emergency Management	1,684,012	1,742,281	1,991,108	(58,269)
Jail System	45,786,748	46,722,757	46,063,486	(936,009)
Juvenile Probation	12,933,801	14,950,263	12,252,065	(2,016,462)
Total Public Safety	\$ 72,092,185	\$ 74,263,305	\$ 70,634,144	\$ (2,171,120)

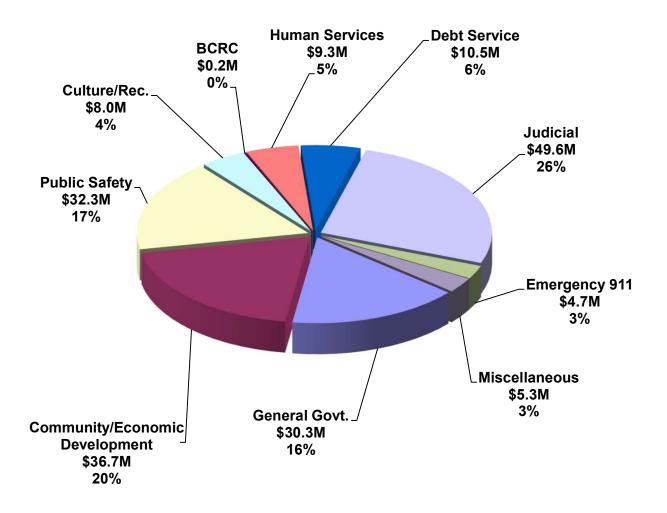
	Г	2023 Budget Proposed		2022 Budget Adopted		2021 Actual		2023 vs 2022 Budget
Human Services	<u> </u>	Tioposeu		Adopted		Actual		2022 Duuget
Aging		9,434,610		9,172,261		9,236,781		262,349
Children & Youth Serv		42,395,140		46,314,362		38,049,480		(3,919,222)
Council on Chemical Abuse		6,816,824		6,486,540		6,109,141		330,284
(5) Cares Act / American Recovery Plan		29,719,792		329,476		22,672,906		29,390,316
Domestic Relations		7,532,646		7,692,215		7,176,250		(159,569)
Health Choices		159,522,952		159,521,951		161,019,236		1,001
Human Services		828,925		818,500		891,289		10,425
Job Training		5,839,616		6,387,215		5,892,665		(547,599)
MH/DD		19,564,966		19,013,776		17,372,702		551,190
Total Human Services	s-	281,655,471	s —	255,736,296	s —	268,420,450	s —	25,919,175
	_		-				_	
Public Works								
Solid Waste/Recycling	_	358,829		363,882		374,122		(5,053)
Total Public Works	\$	358,829	\$_	363,882	\$_	374,122	\$ <u></u>	(5,053)
Community/Economic Development								
Ag & Land Preservation		1,603,117		1,551,942		1,308,974		51,175
Agricultural Extension		709,448		654,286		657,540		55,162
BARTA		474,828		441,188		640,772		33,640
(6) Tri-County Rail Authority		0		250,000		0		(250,000)
Community Development		9,887,458		7,291,212		38,504,073		2,596,246
Community-Economic Development		27,481,202		0		6,000,000		27,481,202
(1) GRCA		500,000		500,000		587,839		0
Planning		2,101,411		2,109,929		2,032,985		(8,518)
(2) RACC		3,250,000		3,250,000		3,250,000		0
(3) Miscellaneous		1,425,946		1,425,946		947,582		0
Total Community/Economic Development	\$	47,433,410	\$	17,474,503	s —	53,929,765	s —	29,958,907
			_		_		_	
Cultural/Recreation		5 054 150		E 000 111		4.070.040		255 062
County Library Systems		5,374,173		5,099,111		4,972,048		275,062
Parks System	<sub>e</sub> —	4,820,972 10,195,145	<sub>e</sub> —	4,070,332 9,169,443	<sub>e</sub> —	3,716,645 8,688,693	<sub>\$</sub> —	750,640 1,025,702
Total Cultural/Recreation	<sup>ф</sup> —	10,193,143	Φ=	9,109,443	<sup>Ф</sup> =	0,000,093	<sup>Ф</sup> =	1,023,702
Miscellaneous								
Contingency General		3,800,000		3,800,000		0		0
IGT Contribution		14,937,275		9,366,098		9,260,885		5,571,177
Insurance		2,237,256		2,287,008		1,766,043		(49,752)
Liquid Fuels		5,222,569		3,254,830		1,460,082		1,967,739
Public Health Response - COVID		20,000		0		1,418,924		20,000
Security		1,297,674		1,180,870		1,035,324		116,804
Special Legislation		4,784,712		4,090,047		5,210,176		694,665
Total Miscellaneous	\$	32,299,486	\$	23,978,853	\$	20,151,434	\$	8,320,633
Debt Service								
Debt Service		10,512,545		11,658,811		12,467,876		(1,146,266)
Total Debt Service	<b>\$</b>	10,512,545	<b>\$</b>	11,658,811	<b>\$</b> -	12,467,876	s <sup>—</sup>	(1,146,266)

	2023 Bud Propose	0	022 Budget Adopted		021 ctual	2023 vs 2022 Budg	
Berks County Residential Center							•
Berks County Residential Center	8,26	9,038	8,572,899		7,516,537		(303,861)
Total Berks County Residential Center	\$ 8,269	9,038 \$	8,572,899	\$	7,516,537	\$	(303,861)
Berks Heim							
Berks Heim	59,97	1,969	49,637,881	4	14,212,317		10,334,088
Total Berks Heim	\$ 59,971	1,969 \$	49,637,881	\$ 4	4,212,317	\$	10,334,088
Emergency 911 System							
Emergency 911 Systems	17,33	4,962	15,379,335	1	14,726,391		1,955,627
Total Emergency 911 System	\$ 17,334	1,962 \$	15,379,335	\$ 1	4,726,391	\$	1,955,627
Capital Projects Fund							
Capital Projects Fund		0	0		0		0
Total Capital Projects	\$	0 \$	0	\$	0	\$	0
Total Expenses By Department							
By Function	\$ 658,28	9,010 \$	576,552,845	\$ 60	03,608,063	\$	81,736,165

#### Footnotes:

- (1) The County continues to support economic development with: \$970K for personnel and business outreach, includes \$500K contribution to GRCA.
- (2) The County is a sponsor of RACC. The 2023 funding is \$3.25M for Operations and \$1M for specified Capital Projects funded by the Berks County Redevelopment Authority.
- (3) Consistent with prior years, this includes \$1,425,946 of General Fund contributions to Drug and Alcohol Programs (COCA). Consistent with 2022, COCA will receive \$300K from the Berks County Redevelopment Authority via the Community Development Block Grant.
- (4) This includes a funding commitment of \$236,265 to support BCP's Pre-Apprentice (R3) Program with an additional commitment of \$50,000 funded by the Berks County Redevelopment Authority.
- (5) The County created a new Human Service Department to account for the Covid-related grants and Cares Act funding in 2020, and for the American Rescue Plan Act.
- (6) The County has agreed to capitalize a new Tri-County Rail authority in equal share with Montgomery and Chester Counties.

### 2023 Proposed Budget Consumption of Taxes and Fund Balance By Function



Public Safety   Public Safet	<u>Function</u>	Total <u>Revenues</u>	Total Expenditures	Total <u>Adjustments</u>	Special Revenue/Enterprise/ Capital Project Fund <u>Balance Used</u>		Taxes <u>Budgeted</u>
Badget	General Government	Amt.	Amt.		Amt.	Amt.	Amt.
Budget	Archives	322,763	619,390			(296,627)	
Commissioners							
Controller	9						
Election Services						No. of the contract of the con	
Fleet Management	Election Services				0		
Human Resources	Facilities	4,814,864	19,683,587		0	· · · · · · · · · · · · · · · · · · ·	
Information Systems	Fleet Management	0	102,808		0	(102,808)	
Mailroom	Human Resources	5,162,598	6,818,524		0	(1,655,926)	
Non-Departmental	Information Systems	7,242,301	9,391,356		0	(2,149,055)	
Non-Departmental	Mailroom	485,963	507,778		0	(21,815)	
Purchasing   938,968   1,053,854   0   (1,14,866)   Real Estate   85,397   3,631,255   0   3,545,858   1   Recorder of Deeds       -   -   -   -   -   -	<sup>2</sup> Non-Departmental	-	-		-	• • • • • • • • • • • • • • • • • • • •	
Real Estate		938.968	1.053.854		0	(114.886)	
Recorder of Deeds	9						
Solicitor		_	-		_	•	
1 Tax Collectors         39,000         362,174         0         332,174           1 Tax Collectors         39,000         78,866         0         (78,866)           1 Treasurer         0         680,379         0         (680,379)           Vetrans Affairs         0         680,379         0         (30,284,886)           Total General Government Function         25,506,479         55,801,365         0         (30,284,886)           Undicida           Undicida           Undicida           Cerv Gourts         1,124,572         2,935,057         0         (1,810,485)           Community Ball Program (BCPS)         15,800         919,160         0         (903,360)           Coroner         155,900         1,933,031         0         (1,777,131)           Court Reporters         0         2,591,973         0         (2,591,973)           Courts         1,144,964         1,0404,520         0         (8,989,556)           District Justices         1,827,005         8,49,614         0         (62,225,79)           District Justices         1,820,00         2,016,485         0         (456,295)           Poublic Defender		2.088.061	2 423 263		0		
Tax Collectors		2,000,901	2,423,203		U	(334,302)	4 100 000
Telecommunications		-	- 0/0/474		-	(000 474)	4,192,320
Treasurer						· · · · · · · · · · · · · · · · · · ·	
Veterans Affairs         0         680,379         0         (680,379)           Total General Government Function         25,506,479         55,801,365         0         (30,294,886)           Corner         1         2,2935,087         0         (1,810,485)           Community Bail Program (BCPS)         15,800         919,160         0         (903,360)           Corner         155,900         1,933,031         0         (1,777,131)           Courl Reporters         0         2,591,973         0         (8,989,556)           District Attorney         1,072,051         13,261,080         0         (12,189,029)           District Justices         1,827,035         8,049,614         0         (6,222,79)           Law Library         2,425         649,994         0         (47,569)           Problic Defender         16,000         4,282,497         0         (4,266,497)           Public Defender         16,000         4,282,497         0         (9,716,441)           Total Judicial Function         8,411,749         57,96,664         0         (9,756,013)           Register of Wills         2         1,039,125         0         (9,716,441)           Total Judicial Function         3,176,423		0	78,866		0	(78,866)	
Total General Government Function   25,506,479   55,801,365   0   (30,294,886)		-	-		-	-	146,146,585
Public Period Problem   Public Safety   Public Period Problem   Public Safety   Public Period Problem   Public Safety   Public Period Problem   Public Safety Processing Program   Public Safety Processing Problem   Public Safety Processing Problem   Public Paster Processing Problem   Public Paster Processing Problem   Public Paster Processing Problem   Public Paster Processing Problem   Public Paster Problem	Veterans Affairs	0	680,379			(680,379)	
Clerk of Courts	Total General Government Function	25,506,479	55,801,365		0	(30,294,886)	150,338,905
Community Bail Program (BCPS)         15,800         919,160         0         (903,360)           Coroner         155,900         1,933,031         0         (1,777,131)           Court Reporters         0         2,591,973         0         (2,591,973)           Courts         1,414,964         10,404,520         0         (8,898,566)           District Attorney         1,072,051         13,261,080         0         (12,189,029)           District Justices         1,827,035         8,049,614         0         (6,222,579)           Law Library         2,425         649,994         0         (47,569)           Prothonotary         1,580,190         2,016,485         0         (436,295)           Public Defender         16,000         4,282,497         0         (4,266,497)           Register of Wills         -         -         -         -           Sheriff         1,202,812         10,919,253         0         (9,716,441)           Total Judicial Function         3,176,423         10,919,253         0         (9,716,441)           Total Public Safety         0         30,0568         0         0         (30,058)           Community Corrections         0         30,0568 </td <td><u>Judicial</u></td> <td></td> <td></td> <td></td> <td></td> <td></td> <td></td>	<u>Judicial</u>						
Coroner         155,900         1,933,031         0         (1,777,131)           Court Reporters         0         2,591,973         0         (2,591,973)           Courts         1,414,964         10,404,520         0         (8,985,56)           District Attorney         1,072,051         13,261,080         0         (12,189,029)           District Justices         1,827,035         8,049,614         0         (6,222,579)           Law Library         2,425         649,994         0         (6,47,569)           Prothonotary         1,580,190         2,016,485         0         (436,295)           Public Defender         16,000         4,282,497         0         (4,266,497)           Poblic Defender         1,202,812         10,919,253         0         (9,716,441)           Total Judicial Function         8,117,49         57,962,664         0         (49,550,915)           Total Public Safety         3,176,423         10,819,253         0         (7,650,038)           Community Corrections         0         30,568         0         (300,568)           County Fire Training         28,000         560,595         0         (532,595)           Emergency Management         30,186	Clerk of Courts	1,124,572	2,935,057		0	(1,810,485)	
Coroner         155,900         1,933,031         0         (1,777,131)           Court Reporters         0         2,591,973         0         (2,591,973)           Courts         1,414,964         10,404,520         0         (8,985,56)           District Attorney         1,072,051         13,261,080         0         (12,189,029)           District Justices         1,827,035         8,049,614         0         (6,222,579)           Law Library         2,425         649,994         0         (6,47,569)           Prothonotary         1,580,190         2,016,485         0         (436,295)           Public Defender         16,000         4,282,497         0         (4,266,497)           Poblic Defender         1,202,812         10,919,253         0         (9,716,441)           Total Judicial Function         8,117,49         57,962,664         0         (49,550,915)           Total Public Safety         3,176,423         10,819,253         0         (7,650,038)           Community Corrections         0         30,568         0         (300,568)           County Fire Training         28,000         560,595         0         (532,595)           Emergency Management         30,186	Community Bail Program (BCPS)	15,800	919,160		0	(903,360)	
Court Reporters         0         2,591,973         0         (2,591,973)           Courts         1,414,964         10,404,520         0         (8,898,566)           District Attorney         1,072,051         13,261,080         0         (12,189,029)           District Justices         1,827,035         8,049,614         0         6,622,279)           Law Library         2,425         649,994         0         (647,569)           Prothonotary         1,580,190         2,016,485         0         (436,295)           Public Defender         16,000         4,282,497         0         (4,266,497)           Register of Wills         -         -         -         -         -         -           Sherriff         1,202,812         10,919,253         0         (9,716,441)         0         (49,550,915)           Public Safety           Adult Probation         3,176,423         10,826,461         0         (7,650,038)           Community Corrections         0         30,568         0         (300,568)           County Fire Training         28,000         560,595         0         (332,595)           Emergency Management         530,764         1,684,012         0 <td>, ,</td> <td></td> <td></td> <td></td> <td>0</td> <td></td> <td></td>	, ,				0		
Courts         1,414,964         10,404,520         0         (8,989,556)           District Attorney         1,072,051         13,261,080         0         (12,189,029)           District Justices         1,827,035         8,049,614         0         (6,242,579)           Law Library         2,425         649,994         0         (6,475,69)           Prothonotary         1,580,190         2,016,485         0         (436,295)           Public Defender         16,000         4,282,497         0         (4,266,497)           1 Register of Wills         -         -         -         -           Sheriff         1,202,812         10,919,253         0         (9,716,441)           Total Judicial Function         8,411,749         57,962,664         0         (49,550,915)           Public Safety           Total Judicial Function         3,176,423         10,826,461         0         (7,650,038)           County Fire Training         28,000         560,595         0         (302,586)           County Fire Training         28,000         560,595         0         (532,595)           Emergency Management         530,764         1,684,012         0         (1,153,248) <td></td> <td></td> <td></td> <td></td> <td></td> <td></td> <td></td>							
District Attorney	*						
District Justices							
Law Library         2,425         649,994         0         (647,569)           Prothonotary         1,580,190         2,016,485         0         (436,295)           Public Defender         16,000         4,282,497         0         (4,266,497)           1 Register of Wills         -         -         -         -           Sheriff         1,202,812         10,919,253         0         (9,716,441)           Total Judicial Function         8,411,749         57,962,664         0         (49,550,915)           Public Safety           Adult Probation         3,176,423         10,826,461         0         (7,650,038)           Community Corrections         0         300,568         0         (300,568)           County Fire Training         28,000         560,595         0         (532,595)           Emergency Management         530,764         1,684,012         0         (1,153,248)           Jail System         30,186,367         45,786,748         0         (1,503,248)           Juvenile Probation         5,852,539         12,933,801         0         (32,318,002)           Total Public Safety Function         39,774,093         72,092,185         0         (32,318,002)	-						
Prothonotary         1,580,190         2,016,485         0         (436,295)           Public Defender         16,000         4,282,497         0         (4,266,497)           1 Register of Wills         -         -         -         -           Sheriff         1,202,812         10,919,253         0         (9,716,441)           Total Judicial Function         8,411,749         57,962,664         0         (49,550,915)           Public Safety           Public Safety         0         300,568         0         (7,650,038)           Community Corrections         0         300,568         0         (300,568)           County Fire Training         28,000         560,595         0         (322,595)           Emergency Management         530,764         1,684,012         0         (1,153,248)           Jail System         30,186,367         45,786,748         0         (15,600,381)           Juvenile Probation         5,852,539         12,933,801         0         (32,318,092)           Human Services           1 Aging         -         -         -         -           Children & Youth Serv         36,286,286         42,395,140         0         (6,108,854	•						
Public Defender         16,000         4,282,497         0         (4,266,497)           1 Register of Wills         -         -         -         -           Sheriff         1,202,812         10,919,253         0         (9,716,441)           Total Judicial Function         8,411,749         57,962,664         0         (49,550,915)           Public Safety           Public Safety           Adult Probation         3,176,423         10,826,461         0         (7,650,038)           Community Corrections         0         300,568         0         (300,568)           County Fire Training         28,000         560,595         0         (532,595)           Emergency Management         30,186,367         45,786,748         0         (1,153,248)           Juvenile Probation         5,852,539         12,933,801         0         (30,318,092)           Human Services           Aging         -         -         -         -           Children & Youth Serv         36,286,286         42,395,140         0         (6,108,854)           Council on Chemical Abuse         6,813,422         6,816,824         0         0         (3,402)           Domestic	-						
1 Register of Wills         -         -         -         -         -         -         -         -         -         -         -         -         -         -         -         -         -         -         -         -         -         -         -         -         -         -         -         -         -         -         -         -         -         -         -         -         -         -         -         -         -         -         -         -         -         -         -         -         -         -         -         -         -         -         -         -         -         -         -         -         -         -         -         -         -         -         -         -         -         -         -         -         -         -         -         -         -         -         -         -         -         -         -         -         -         -         -         -         -         -         -         -         -         -         -         -         -         -         -         -         -         -         -         -         -	<u> </u>						
Neriff							
Total Judicial Function   8,411,749   57,962,664   0 (49,550,915)	e e e e e e e e e e e e e e e e e e e						
Public Safety           Adult Probation         3,176,423         10,826,461         0         (7,650,038)           Community Corrections         0         300,568         0         (300,568)           County Fire Training         28,000         560,595         0         (32,595)           Emergency Management         530,764         1,684,012         0         (1,53,248)           Jail System         30,186,367         45,786,748         0         (15,600,381)           Juvenile Probation         5,852,539         12,933,801         0         (7,081,262)           Total Public Safety Function         39,774,093         72,092,185         0         (32,318,092)           Human Services           1         Aging         -         -         -         -           Children & Youth Serv         36,286,286         42,395,140         0         (6,108,854)           Council on Chemical Abuse         6,813,422         6,816,824         0         (3,402)           Domestic Relations         5,218,345         7,532,646         0         (2,314,301)           1         Health Choices         -         -         -         -           1         Job Training	Sheriff	1,202,812	10,919,253				
Adult Probation       3,176,423       10,826,461       0       (7,650,038)         Community Corrections       0       300,568       0       (300,568)         County Fire Training       28,000       560,595       0       (532,595)         Emergency Management       530,764       1,684,012       0       (1,153,248)         Jail System       30,186,367       45,786,748       0       (15,600,381)         Juvenile Probation       5,852,539       12,933,801       0       (7,081,262)         Total Public Safety Function       39,774,093       72,092,185       0       (32,318,092)         Human Services         1       Aging       -       -       -       -       -       -       -       -       -       -       -       -       -       -       -       -       -       -       -       -       -       -       -       -       -       -       -       -       -       -       -       -       -       -       -       -       -       -       -       -       -       -       -       -       -       -       -       -       -       -       -       -       -	Total Judicial Function	8,411,749	57,962,664		0	(49,550,915)	
Community Corrections         0         300,568         0         (300,568)           County Fire Training         28,000         560,595         0         (532,595)           Emergency Management         530,764         1,684,012         0         (1,153,248)           Jail System         30,186,367         45,786,748         0         (15,600,381)           Juvenile Probation         5,852,539         12,933,801         0         (7,081,262)           Total Public Safety Function         39,774,093         72,092,185         0         (32,318,092)           Human Services           1 Aging         -         -         -         -         -           Children & Youth Serv         36,286,286         42,395,140         0         (6,108,854)           Council on Chemical Abuse         6,813,422         6,816,824         0         (3,402)           Domestic Relations         5,218,345         7,532,646         0         (2,314,301)           1 Health Choices         -         -         -         -           1 Human Services         -         -         -         -           1 Job Training         -         -         -         -	Public Safety						
County Fire Training         28,000         560,595         0         (532,595)           Emergency Management         530,764         1,684,012         0         (1,153,248)           Jail System         30,186,367         45,786,748         0         (15,600,381)           Juvenile Probation         5,852,539         12,933,801         0         (7,081,262)           Total Public Safety Function         39,774,093         72,092,185         0         (32,318,092)           ** Aging         -         -         -         -         -         -           Children & Youth Serv         36,286,286         42,395,140         0         (6,108,854)           Council on Chemical Abuse         6,813,422         6,816,824         0         (3,402)           Domestic Relations         5,218,345         7,532,646         0         (2,314,301)           1* Health Choices         -         -         -         -           1* Human Services         -         -         -         -           1* Job Training         -         -         -         -	Adult Probation	3,176,423	10,826,461		0	(7,650,038)	
County Fire Training         28,000         560,595         0         (532,595)           Emergency Management         530,764         1,684,012         0         (1,153,248)           Jail System         30,186,367         45,786,748         0         (15,600,381)           Juvenile Probation         5,852,539         12,933,801         0         (7,081,262)           Total Public Safety Function         39,774,093         72,092,185         0         (32,318,092)           ** Aging         -         -         -         -         -         -           Children & Youth Serv         36,286,286         42,395,140         0         (6,108,854)           Council on Chemical Abuse         6,813,422         6,816,824         0         (3,402)           Domestic Relations         5,218,345         7,532,646         0         (2,314,301)           1* Health Choices         -         -         -         -           1* Human Services         -         -         -         -           1* Job Training         -         -         -         -	Community Corrections	0	300,568		0	(300,568)	
Emergency Management         530,764         1,684,012         0         (1,153,248)           Jail System         30,186,367         45,786,748         0         (15,600,381)           Juvenile Probation         5,852,539         12,933,801         0         (7,081,262)           Total Public Safety Function         39,774,093         72,092,185         0         (32,318,092)           Human Services           1 Aging         -         -         -         -         -           Children & Youth Serv         36,286,286         42,395,140         0         (6,108,854)           Council on Chemical Abuse         6,813,422         6,816,824         0         (3,402)           Domestic Relations         5,218,345         7,532,646         0         (2,314,301)           1 Health Choices         -         -         -         -           1 Human Services         -         -         -         -           1 Job Training         -         -         -         -	•						
Jail System       30,186,367       45,786,748       0       (15,600,381)         Juvenile Probation       5,852,539       12,933,801       0       (7,081,262)         Total Public Safety Function       39,774,093       72,092,185       0       (32,318,092)         Human Services         1 Aging       -       -       -       -       -         Children & Youth Serv       36,286,286       42,395,140       0       (6,108,854)         Council on Chemical Abuse       6,813,422       6,816,824       0       (3,402)         Domestic Relations       5,218,345       7,532,646       0       (2,314,301)         1 Health Choices       -       -       -       -       -         1 Human Services       -       -       -       -       -         1 Job Training       -       -       -       -       -       -	,						
Juvenile Probation       5,852,539       12,933,801       0       (7,081,262)         Total Public Safety Function       39,774,093       72,092,185       0       (32,318,092)         Human Services         1 Aging       -       -       -       -       -       -       -       -       -       -       -       -       -       -       -       -       -       -       -       -       -       -       -       -       -       -       -       -       -       -       -       -       -       -       -       -       -       -       -       -       -       -       -       -       -       -       -       -       -       -       -       -       -       -       -       -       -       -       -       -       -       -       -       -       -       -       -       -       -       -       -       -       -       -       -       -       -       -       -       -       -       -       -       -       -       -       -       -       -       -       -       -       -       -       -	9 , 0					V 1 1 7	
Human Services       1       Children & Youth Serv       36,286,286       42,395,140       0       (6,108,854)         Council on Chemical Abuse       6,813,422       6,816,824       0       (3,402)         Domestic Relations       5,218,345       7,532,646       0       (2,314,301)         Health Choices       -       -       -       -       -         Human Services       -       -       -       -       -       -         Job Training       -       -       -       -       -       -       -       -       -       -       -       -       -       -       -       -       -       -       -       -       -       -       -       -       -       -       -       -       -       -       -       -       -       -       -       -       -       -       -       -       -       -       -       -       -       -       -       -       -       -       -       -       -       -       -       -       -       -       -       -       -       -       -       -       -       -       -       -       -       -       - <td< td=""><td>-</td><td></td><td></td><td></td><td></td><td></td><td></td></td<>	-						
Human Services         1 Aging       -       -       -       -       -       -       -       -       -       -       -       -       -       -       -       -       -       -       -       -       -       -       -       -       -       -       -       -       -       -       -       -       -       -       -       -       -       -       -       -       -       -       -       -       -       -       -       -       -       -       -       -       -       -       -       -       -       -       -       -       -       -       -       -       -       -       -       -       -       -       -       -       -       -       -       -       -       -       -       -       -       -       -       -       -       -       -       -       -       -       -       -       -       -       -       -       -       -       -       -       -       -       -       -       -       -       -       -       -       -       -       -       -       -							
1 Aging       -       -       -       -       -       -       -       -       -       -       -       -       -       -       -       -       -       -       -       -       -       -       -       -       -       -       -       -       -       -       -       -       -       -       -       -       -       -       -       -       -       -       -       -       -       -       -       -       -       -       -       -       -       -       -       -       -       -       -       -       -       -       -       -       -       -       -       -       -       -       -       -       -       -       -       -       -       -       -       -       -       -       -       -       -       -       -       -       -       -       -       -       -       -       -       -       -       -       -       -       -       -       -       -       -       -       -       -       -       -       -       -       -       -       -       -       -       - </td <td>Total Public Safety Function</td> <td>39,774,093</td> <td>72,092,185</td> <td></td> <td>U</td> <td>(32,318,092)</td> <td></td>	Total Public Safety Function	39,774,093	72,092,185		U	(32,318,092)	
Children & Youth Serv       36,286,286       42,395,140       0       (6,108,854)         Council on Chemical Abuse       6,813,422       6,816,824       0       (3,402)         Domestic Relations       5,218,345       7,532,646       0       (2,314,301)         1 Health Choices       -       -       -       -       -         1 Human Services       -       -       -       -       -       -         1 Job Training       -       -       -       -       -       -       -							
Council on Chemical Abuse       6,813,422       6,816,824       0       (3,402)         Domestic Relations       5,218,345       7,532,646       0       (2,314,301)         1 Health Choices       -       -       -       -       -         1 Human Services       -       -       -       -       -         1 Job Training       -       -       -       -       -       -		-			-	-	
Domestic Relations       5,218,345       7,532,646       0       (2,314,301)         1 Health Choices       -       -       -       -       -         1 Human Services       -       -       -       -       -       -         1 Job Training       -       -       -       -       -       -       -	Children & Youth Serv	36,286,286	42,395,140		0	(6,108,854)	
1 Health Choices1 Human Services1 Job Training	Council on Chemical Abuse	6,813,422	6,816,824		0	(3,402)	
1 Human Services1 Job Training	Domestic Relations	5,218,345	7,532,646		0	(2,314,301)	
<sup>1</sup> Job Training – – – – – – – –	<sup>1</sup> Health Choices	-	_		_	_	
<sup>1</sup> Job Training – – – – – – – –		_	_		_	_	
		_	_		_	_	
	MH/DD	18,655,296	19,564,966		0	(909,670)	
Total Human Services Function 66,973,349 76,309,576 0 (9,336,227)	•						

	Total	Total	Total	Special Revenue/Enterprise/ Capital Project Fund	General Fund Reserve/Taxes/Net Dept. Earnings	Taxes
<u>Function</u> Public Works	Revenues	Expenditures	<u>Adjustments</u>	Balance Used	used per <u>Dept.</u>	Budgeted
<sup>1</sup> Solid Waste/Recycling	_	_		_	_	
Total Public Works Function	0	0		0	0	0
Community/Economic Development	4.050	4 (00 445			(4 coa a cT)	
Ag & Land Preservation	1,950	1,603,117		0	(1,601,167)	
Agricultural Extension	0	709,448		0	(709,448)	
BARTA	0	474,828		0	(474,828)	
Tri-County Rail Support	0	0		0	0	
1 Community Development	-	-		-	-	
Community-Economic Development	0	27,481,202		0	(27,481,202)	
GRCA	0	500,000		0	(500,000)	
Planning	860,886	2,101,411		0	(1,240,525)	
RACC	0	3,250,000		0	(3,250,000)	
Miscellaneous	0	1,425,946		0	(1,425,946)	
Total Community/Economic Development Function	862,836	37,545,952		0	(36,683,116)	
Cultural/Recreation						
County Library Systems	1,660,183	5,374,173		0	(3,713,990)	
Parks System	510,891	4,820,972		0	(4,310,081)	
Total Cultural/Recreation Function	2,171,074	10,195,145		0	(8,024,071)	
Miscellaneous						
Contingency General	0	3,800,000		0	(3,800,000)	
Liquid Fuels	4,142,197	5,222,569		(1,080,372)	0	
Public Health Response - COVID	0	20,000		0	(20,000)	
Security	1,140,457	1,297,674		0	(157,217)	
Special Legislation	4,547,802	4,784,712		(236,910)	-	
Total Miscellaneous Function	9,830,456	15,124,955		(1,317,282)	(3,977,217)	
Debt Service						
Debt Service	0	10,512,545		0	(10,512,545)	
Total Debt Service Function	0	10,512,545		0	(10,512,545)	0
Berks County Residential Center						
Berks County Residential Center	8,442,104	8,269,038	393,968	(220,902)	_	
Total Berks County Residential Center	8,442,104	8,269,038	393,968	(220,902)	0	0
Berks Heim						
<sup>1</sup> Berks Heim	_	_				
Total Berks Heim Function	0	0	0	0	0	0
<b>Emergency 911 System</b>						
Emergency 911 Systems	12,641,449	17,334,962		0	(4,693,513)	
Total Emergency 911 Function	12,641,449	17,334,962		0	(4,693,513)	0
Total Functions w/out Capital Projects =	174,613,589	361,148,387	393,968	(1,538,184)	(185,390,582)	150,338,905
Total Tax and General Fund Balance Consumed Total Special Revenue/Enterprise Fund Balance Consumed	(185,390,582) (1,538,184)					
Total Tax and Fund Balance Comsumed	(186,928,766)					
Deficit from Remaining Other Adjustments						
Less: Net Dept. Contributions	22,011,916					
Total Tax Revenue Consumed	150,338,905					

Notes:

Budget Surplus/(Deficit)

(14,577,945)

 $<sup>^{\</sup>rm 1}$  In 2023 these operations do not consume taxes or fund balance.

 $<sup>^2</sup>$  In 2023 these operations do not consume taxes or fund balance due to being an internal service department. These costs are allocated to user departments.

